

2018-2019

Southern Conference Men's Basketball



#SoConHoops

702 North Pine Street, Spartanburg, SC 29303 • 864-591-5100 • Fax: 864-591-3448

Phil Perry, Assistant Commissioner for Media Relations (FB contact)

facebook.com/SouthernConference • twitter.com/SoConSports • instagram.com/SouthernConference

2018-19 SOUTHERN CONFERENCE BASKETBALL STANDINGS

	Conference					Overall					
	W-L	Pct.	H	A	ST	W-L	Pct.	H	A	N	ST
Furman	1-0	1.000	1-0	0-0	W1	12-1	.923	7-0	5-1	0-0	L1
UNCG	1-0	1.000	0-0	1-0	W1	12-2	.857	6-0	5-2	1-0	W5
The Citadel	1-0	1.000	1-0	0-0	W1	9-2	.818	6-0	3-2	0-0	W7
Wofford	1-0	1.000	1-0	0-0	W1	9-4	.692	7-1	2-3	0-0	L1
Chattanooga	1-0	1.000	1-0	0-0	W1	6-8	.429	5-1	1-5	0-2	W1
ETSU	0-1	.000	0-0	0-1	L1	10-4	.714	6-0	3-4	1-0	W2
Samford	0-1	.000	0-1	0-0	L1	10-4	.714	7-2	3-2	0-0	L2
VMI	0-1	.000	0-0	0-1	L1	6-7	.462	5-1	1-6	0-0	W1
Mercer	0-1	.000	0-0	0-1	L1	5-7	.417	5-1	0-6	0-0	W1
Western Carolina	0-1	.000	0-0	0-1	L1	3-11	.214	2-1	1-8	0-2	L3

UPCOMING SCHEDULE (ALL TIMES EASTERN)

Dec. 29 (Saturday)

*Wofford at Western Carolina, 12 p.m.	ESPN+
Longwood at The Citadel, 1 p.m.	ESPN3
Mercer vs. Harvard, 1:30 p.m. (Atlanta, Ga.)	
*VMI at Samford, 3 p.m.	ESPN3
*Furman at ETSU, 4 p.m.	ESPN+
*Chattanooga at UNCG, 5 p.m.	ESPN+

Jan. 3 (Thursday)

*The Citadel at Wofford, 7 p.m.	ESPN+
*Samford at ETSU, 7 p.m.	ESPN3
*Mercer at Furman, 7 p.m.	ESPN+
*Chattanooga at Western Carolina, 7 p.m.	ESPN3

Jan. 5 (Saturday)

*UNCG at VMI, 1 p.m.	ESPN+
*Samford at Western Carolina, 2 p.m.	ESPN+
*Chattanooga at ETSU, 4 p.m.	ESPN+
*The Citadel at Furman, 4 p.m.	ESPN3
*Mercer at Wofford, 7 p.m.	Nexstar/ESPN3

Jan. 10 (Thursday)

*ETSU at The Citadel, 7 p.m.	ESPN+
*Furman at VMI, 7 p.m.	ESPN3
*Western Carolina at Mercer, 7 p.m.	ESPN+
*Wofford at UNCG, 7 p.m.	ESPN3

Jan. 12 (Saturday)

*Western Carolina at The Citadel, 1 p.m.	Nexstar/ESPN+
*Wofford at VMI, 1 p.m.	ESPN+
*ETSU at Mercer, 4:30 p.m.	ESPN3
*Samford at Chattanooga, 4:30 p.m.	ESPN3
*Furman at UNCG, 5 p.m.	ESPN3

Rankings are listed Associated Press/Coaches

SoCON PLAYER OF THE WEEK (12/24)

Francis Alonso, Sr., G UNCG

Alonso averaged 20.5 points and 3.5 rebounds in a pair of UNCG wins on the week. The senior from Malaga, Spain, opened his week with 11 points and two rebounds in the Spartans' low-scoring, 65-58 win over reigning Big South Conference tournament champion Radford on Dec. 18, hitting three 3-pointers in the contest to help UNCG extend its school record to 16 consecutive home wins.

Alonso followed that up with his highest-scoring game of the season, netting 30 points and pulling down five boards in a come-from-behind 83-75 road win at SoCon foe Samford. Alonso converted a school-record 17 free throws, as he was 17-for-21 from the stripe to help the Spartans rally from a 12-point halftime deficit. After the Bulldogs had tied the game at 75 with 1:17 to go, Alonso ended the game on a personal 8-0 run to secure the UNCG victory, hitting five free throws and his third 3-pointer of the day. The 30-point effort was the fourth of Alonso's career.



NOTES

• Four Southern Conference games and two nonconference tilts are on the schedule as all 10 league teams return to action Saturday.

• UNCG is off to its best start in program history at 12-2 and has won five straight contests. Senior Francis Alonso leads the squad and is second in the SoCon in scoring at 18.9 points per game and has scored in double figures in a career-best 15 straight games dating back to last season.

• A victory over Chattanooga on Saturday would extend UNCG's school record for consecutive home wins to 17 games and would give coach Wes Miller a program-record 125 career wins. Miller tied former Spartan coach Mike Dement for the most wins in program history in UNCG's 83-75 win at Samford on Dec. 22.

• Furman suffered its first loss of the season Dec. 21 at LSU, falling to 12-1 and ultimately dropping from the Associated Press and USA Today Coaches polls. The Paladins spent three weeks in the AP poll and one week in the coaches' rankings. Furman's rankings were its first in school history in either poll. Even with the loss, the Paladins have won 19 of their last 21 games dating back to last season.

• Mercer takes on Harvard in a neutral-site contest Saturday, as the squads will play at State Farm Arena, home of the Atlanta Hawks, in Atlanta, Georgia.

• ETSU won the Sun Bowl Invitational in El Paso, Texas, before the break, defeating Norfolk State in the title game on Dec. 22, 89-61. In their opening game of the tourney, the Bucs held Wyoming to one made field in the first half, which marked just the second time since 1986 the feat was accomplished. Kansas State held Savannah State to one field goal (on 23 attempts) on Jan. 7, 2008. Wyoming's 3.8 field-goal percentage (1-for-26) was the lowest in a half since that 1986 mark, as well. Sophomore Bo Hodges was named tourney MVP.

• With Furman's loss to finish its nonconference slate, The Citadel now owns the SoCon's longest win streak at seven games. The Bulldogs' streak is their longest since the 2008-09 squad won 11 straight.

• Western Carolina hosts Wofford at noon on Saturday for its first home game in more than a month. The Catamounts last played at home on Nov. 24, when they topped Jacksonville 77-65.

• At 10-4 overall this season, Samford has already equaled its win total from last season, a 10-22 campaign that was derailed by injuries to several key players.

• Chattanooga opened the season shooting 27.8 percent (30-for-108) from 3-point range, making just six per game over its first five. In the nine games since then, the Mocs are shooting 40.4 percent from long range (99-for-245), making 11 per contest.

For additional notes, see page 2

CONFERENCE NEWS AND NOTES

• The SoCon continues to have three teams in the ColleagueInsider.com Mid-Major Top 25. Furman is No. 3, trailing just Gonzaga and Buffalo, who are Nos. 7 and 21 in the AP top 25, respectively. UNCG is No. 5 and Wofford is No. 11 in the mid-major poll. ETSU, Samford and The Citadel are also receiving votes.

• Furman and UNCG share the NCAA Division I lead with 12 wins apiece.

• ETSU leads DI in rebounding margin with a differential of 14.1 per game. Redshirt junior forward Jeremy Rodriguez shares the national lead with 164 total rebounds and is fourth with 11.7 per game. The last Buc to lead the SoCon in rebounding for a season was Dillon Sneed with 9.5 in 2004-05, ETSU's final season in the league before returning in 2014-15.

• The Citadel continues to lead Division I in scoring at 99.5 points per game. The Bulldogs have hit 100 points four times this season.

• Wofford's Fletcher Magee hit four 3-pointers in the Terriers' 98-87 loss at Mississippi State on Dec. 19, becoming just the second player in SoCon history to hit 400 career triples. With 401 to his credit now, he is tied for 14th in NCAA history and trails SoCon record-holder Stephen Curry of Davidson by just 13.

• The Citadel's Matt Frierson and Furman's Matt Rafferty should be the league's next members of the 1,000-point club, as both currently have 978 to their credit.

• The Citadel's Zane Najdawi moved into 10th place in school history in career rebounds (591) with 13 on Dec. 18 at Campbell, making him the only player in school history to rank in the top 10 in scoring (10th; 1,354), rebounds, free throws made (sixth; 343) and blocked shots (second; 163).

• VMI sophomore Bubba Parham leads the league in scoring at 22.1 points per game this year. Should Parham finish the season in the top position, it would mark the third time in four seasons that a Keydet has done so, as QJ Peterson paced the SoCon in points per game in both 2015-16 and 2016-17.

• Three SoCon teams – Mercer, UNCG and Wofford – earned postseason invites last season, giving the league multiple teams in postseason play for the 10th consecutive year. UNCG played in the NCAA Championship, while Mercer appeared in the CBI and Wofford played in the ColleagueInsider.com Postseason Tournament.

ALL-AROUND SUCCESS

Furman senior forward Matt Rafferty is the only player in the SoCon to rank in the top 10 in scoring, rebounding, assists, steals and blocked shots. Only four other qualified players in the league appear in the top 10 in even three of those categories, and only one appears in four.

	Pts	Reb	Ast	St	Blk
Matt Rafferty, FUR	t5th	2nd	3rd	3rd	3rd
Cameron Jackson, WOF	8th	5th	x	6th	t5th
Lew Stallworth, CIT	14.8	8.0	x	1.5	1.0
Ruben Guerrero, SAM	t5th	10th	1st		
Josh Sharkey, SAM	17.5	6.5	6.9		
Josh Sharkey, SAM	T10th	4th	x	x	2nd
Josh Sharkey, SAM	14.5	8.4	x	x	2.0
Josh Sharkey, SAM	9th	x	2nd	1st	x
Josh Sharkey, SAM	14.8	x	6.2	2.9	x

Preseason predictions

Defending regular-season and tournament champion UNCG was the preseason pick to win the league in 2018-19 among the league's 10 head coaches and media. Wofford's Fletcher Magee was the coaches' selection for preseason player of the year.

Preseason Player of the Year
Fletcher Magee, Sr., G, Wofford

Preseason All-Southern Conference Team

Zane Najdawi, Sr., F, The Citadel
Tray Boyd III, Jr., G, ETSU
Bo Hodges, So., G/F, ETSU
Jeremy Rodriguez, R-Jr., F, ETSU
Matt Rafferty, Sr., F, Furman
Ross Cummings, Jr., G, Mercer
Francis Alonso, Sr., G, UNCG
James Dickey, Jr., F, UNCG
Bubba Parham, So., G, VMI
Cameron Jackson, Sr., F, Wofford
Fletcher Magee, Sr., G, Wofford

Coaches poll

Team (1st)	Total	Team (1st)	Total
1. UNCG (6)	78	1. UNCG (16)	231
2. Wofford (4)	74	2. Wofford (6)	214
3. ETSU	67	3. ETSU (2)	198
4. Furman	57	4. Furman	169
5. Mercer	48	5. Mercer	136
6. The Citadel	38	6. Chattanooga	103
7. Chattanooga	30	7. The Citadel	96
8. Samford	26	8. Samford	69
9. Western Carolina	20	9. Western Carolina	59
10. VMI	12	10. VMI	45

Media poll

Team (1st)	Total	Team (1st)	Total
1. UNCG (6)	78	1. UNCG (16)	231
2. Wofford (4)	74	2. Wofford (6)	214
3. ETSU	67	3. ETSU (2)	198
4. Furman	57	4. Furman	169
5. Mercer	48	5. Mercer	136
6. The Citadel	38	6. Chattanooga	103
7. Chattanooga	30	7. The Citadel	96
8. Samford	26	8. Samford	69
9. Western Carolina	20	9. Western Carolina	59
10. VMI	12	10. VMI	45

NET RANKINGS (AS OF DEC. 27)

The NCAA Evaluation Tool (NET) replaces the RPI this season and relies on game results, strength of schedule, game location, scoring margin, net offensive and defensive efficiency, and the quality of wins and losses to aid the NCAA in evaluating programs throughout the season. New rankings are released daily.

SoCon team	NET ranking
Furman	48
UNCG	54
Wofford	62
Samford	97
ETSU	105
The Citadel	111
Mercer	186
Chattanooga	284
Western Carolina	300
VMI	329

SoCON COACHING RECORDS

Coach, school	Career (yrs.)	School (yrs.)	SoCon (yrs.)
Duggar Baucom, The Citadel	230-244 (16th)	42-66 (4th)	20-53 (5th)
Steve Forbes, ETSU	252-93 (11th)	86-33 (4th)	42-13 (4th)
Bob Richey, Furman	35-12 (2nd)	Same	14-5 (2nd)
Bob Hoffman, Mercer	514-307 (25th)	203-152 (11th)	40-33 (5th)
Wes Miller, UNCG	124-112 (8th)	Same	69-53 (8th)
Scott Padgett, Samford	67-80 (5th)	Same	24-49 (5th)
Lamont Paris, Chattanooga	16-31 (2nd)	Same	4-15 (2nd)
Dan Earl, VMI	30-73 (4th)	Same	11-44 (4th)
Mark Prosser, Western Carolina	8-34 (2nd)	3-11 (1st)	0-1 (1st)
Mike Young, Wofford	278-243 (17th)	Same	158-124 (17th)

SoCON PLAYERS OF THE WEEK

Nov. 13	Josh Sharkey, Jr., G, SAM
Nov. 20	Jordan Lyons, Jr., G, FUR
Nov. 27	Lew Stallworth, Gr., G, CIT
Dec. 4	Lew Stallworth, Gr., G, CIT
Dec. 11	Jeremy Rodriguez, R-Jr., F, ETSU
Dec. 18	Matt Rafferty, Sr., F, FUR
Dec. 24	Francis Alonso, Sr., G, UNCG
Dec. 31	
Jan. 8	
Jan. 15	
Jan. 22	
Jan. 29	
Feb. 5	
Feb. 12	
Feb. 19	
Feb. 26	

SoCON PLAYERS OF THE MONTH

November	Matt Rafferty, Sr., F, FUR
December	
January	
February	

NATIONAL/REGIONAL RECOGNITION

Jerry West Shooting Guard of the Year Award

Watch list
Fletcher Magee, Wofford, Sr., G

Lou Henson Award (top DI mid-major player)

Watch list
Matt Rafferty, Furman, Sr., F
Francis Alonso, UNCG, Sr., G
James Dickey, UNCG, Jr., F
Cameron Jackson, Wofford, R-Sr., F
Fletcher Magee, Wofford, Sr., G

Kareem Abdul-Jabbar Award Watch List

James Dickey, UNCG, Jr., F

Senior CLASS Award candidate

Zane Najdawi, The Citadel, Sr., F

Andy Katz National Player of the Week

Jordan Lyons, Furman, Jr., G

Nov. 19, 2018

THE SoCON vs. RANKED TEAMS

Furman's win at No. 8 Villanova on Nov. 17 was the SoCon's second road victory over a top-10 opponent in as many seasons, as Wofford downed then-No. 5 North Carolina in 2017. Coincidentally, Villanova and North Carolina were both defending national champions.

Southern Conference ranked wins since 1997-98

SoCon	Opp.	Score	Date
Furman	#8 Villanova	76-68 (OT)	11/17/18
Wofford	#5 North Carolina	79-75	12/20/17
Col. of Charleston	#21 Baylor	63-59	11/24/12
Davidson	#12 Kansas	80-74	12/19/11
Col. of Charleston	#9 North Carolina	82-79 (OT)	1/4/10
#23 Davidson	#24 Gonzaga	82-76	3/21/08
#23 Davidson	#8 Georgetown	74-70	3/23/08
#23 Davidson	#6 Wisconsin	73-56	3/28/08
Col. of Charleston	#3 North Carolina	66-64	12/5/98

COLLEGEINSIDER.COM MID-MAJOR TOP 25 (MORE DETAILS TO RIGHT -->)

School (1st-place)	PS	N12	N19	N26	D3	D10	D17	D24
Gonzaga (31)	1	1	1	1	1	1	1	1
Buffalo (1)	2	2	2	2	2	2	2	2
Furman	-	20	6	4	3	3	3	3
Belmont	17	10	5	3	4	4	4	4
UNC Greensboro	20	19	13	5	6	5	5	5
Toledo	13	13	-	16	9	6	6	6
Charleston	-	24	25	24	13	12	9	7
San Francisco	-	-	-	21	22	17	12	8
Lipscomb	22	22	18	8	7	8	11	9
Murray State	18	16	10	11	12	11	10	10
Wofford	8	5	9	7	5	7	7	11
Loyola Marymount	-	-	22	14	11	9	8	12
Penn	23	18	21	-	-	20	16	13
UC Irvine	24	23	15	17	18	13	13	14
Montana	16	14	19	13	17	19	19	15
Stony Brook	-	-	-	25	14	15	15	16
South Dakota State	5	3	7	10	8	10	14	17
New Mexico State	-	-	-	-	25	25	18	18
Louisiana	11	12	23	23	19	16	21	19
Kent State	-	-	-	-	-	-	-	20
Texas State	-	-	-	-	-	-	20	21
Liberty	-	-	-	-	24	24	17	22
Hofstra	-	-	-	-	-	-	-	23
NJIT	-	-	-	-	-	-	25	24
Drake	-	-	-	-	-	-	-	25
BYU	4	4	3	6	15	14	22	-
Vermont	-	-	-	-	-	-	23	-
San Diego	-	-	-	-	-	22	24	-
Georgia Southern	-	-	17	12	21	18	-	-
Radford	-	-	-	-	16	21	-	-
Georgia State	12	15	16	20	-	23	-	-
Loyola Chicago	3	8	8	9	10	-	-	-
Illinois State	14	17	14	19	20	-	-	-
Northern Kentucky	-	-	24	-	23	-	-	-
Saint Mary's	9	7	4	15	-	-	-	-
Bradley	-	-	-	18	-	-	-	-
Harvard	7	11	12	22	-	-	-	-
Northeastern	6	6	11	-	-	-	-	-
Southern Illinois	10	9	20	-	-	-	-	-
Stephen F. Austin	19	21	-	-	-	-	-	-
Yale	25	25	-	-	-	-	-	-
Rider	15	-	-	-	-	-	-	-
Wright State	21	-	-	-	-	-	-	-

MID-MAJOR TOP 25 (DEC. 24)

The Southern Conference has three teams ranked in the CollegeInsider.com Mid-Major Top 25, with two more receiving votes. Despite dropping its first contest of the season on Dec. 21, Furman held steady at third.

CollegeInsider.com Mid-Major Top 25

Rank	School (1st-place)	Record	Pts.	LW	Conf.
1.	Gonzaga (31)	11-2	775	1	West Coast
2.	Buffalo (1)	11-1	743	2	Mid-American
3.	Furman	12-1	682	3	Southern
4.	Belmont	9-1	659	4	Ohio Valley
5.	UNC Greensboro	12-2	594	5	Southern
6.	Toledo	11-1	588	6	Mid-American
7.	Charleston	11-2	575	9	Colonial
8.	San Francisco	12-1	522	12	West Coast
9.	Lipscomb	9-3	498	11	Atlantic Sun
10.	Murray State	8-2	482	10	Ohio Valley
11.	Wofford	9-4	461	7	Southern
12.	Loyola Marymount	11-2	395	8	West Coast
13.	Penn	10-2	383	16	Ivy League
14.	UC Irvine	11-3	341	13	Big West
15.	Montana	7-4	272	19	Big Sky
16.	Stony Brook	11-3	268	15	America East
17.	South Dakota State	10-5	244	14	Summit
18.	New Mexico State	10-3	216	18	WAC
19.	Louisiana	7-4	154	21	Sun Belt
20.	Kent State	9-2	146	NR	Mid-American
21.	Texas State	10-1	143	20	Sun Belt
22.	Liberty	10-4	107	17	Atlantic Sun
23.	Hofstra	10-3	105	NR	Colonial
24.	NJIT	11-2	73	25	Atlantic Sun
25.	Drake	10-2	69	NR	Missouri Valley

Others receiving votes: San Diego 68, Saint Mary's 63, Yale 60, BYU 55, Georgia State 52, Vermont 47, Northern Kentucky 39, Ball State 36, Georgia Southern 34, **ETSU 25**, Radford 20, Austin Peay 15, **Samford 13**, Seattle 10, Central Michigan 9, Loyola Chicago 7, Stephen F. Austin 6, Indiana State 5, UCSB 5, Utah Valley 5, Northeastern 4, Abilene Christian 3, IUPUI 2, California Baptist 1, **The Citadel 1**.

ASSOCIATED PRESS TOP 25

School (1st-place)	PS	N12	N19	N26	D3	D10	D17	D24
Duke (35)	4	1	1	3	3	2	2	1
Michigan (9)	19	18	9	7	5	5	4	2
Tennessee (12)	6	5	5	6	7	3	3	3
Virginia (4)	5	4	4	4	4	6	5	4
Kansas (4)	1	2	2	2	2	1	1	5
Nevada	7	6	6	5	6	7	6	6
Gonzaga	3	3	3	1	1	4	8	7
Michigan State	10	11	11	9	10	9	10	8
Florida State	17	14	14	15	11	10	11	9
Virginia Tech	15	16	13	13	15	13	13	10
Texas Tech	-	-	-	20	13	11	12	11
Auburn	11	9	8	8	8	8	7	12
Ohio State	-	-	23	16	19	15	15	13
North Carolina	8	7	7	11	14	12	9	14
Wisconsin	-	-	25	22	12	16	16	15
Kentucky	2	10	10	10	9	19	19	16
Arizona State	-	-	-	-	20	20	18	17
Marquette	-	24	-	-	-	21	20	18
Mississippi State	18	17	15	25	22	18	17	19
NC State	-	-	-	-	-	-	-	20
Buffalo	-	25	22	21	17	14	14	21
Houston	-	-	-	-	-	24	21	22
Indiana	-	-	-	-	-	t25	22	23
Iowa	-	-	20	14	18	22	23	24
Oklahoma	-	-	-	-	-	-	-	25
Furman	-	-	-	-	25	23	24	-
Nebraska	-	-	-	-	24	-	25	-
Villanova	9	8	-	23	21	17	-	-
Syracuse	16	15	-	-	-	t25	-	-
Kansas State	12	12	12	12	16	t25	-	-
Maryland	-	-	-	24	23	-	-	-
Texas	-	-	-	17	-	-	-	-
Oregon	14	13	21	18	-	-	-	-
Purdue	24	23	24	19	-	-	-	-
Clemson	22	19	16	-	-	-	-	-
UCLA	21	20	17	-	-	-	-	-
TCU	20	21	18	-	-	-	-	-
LSU	23	22	19	-	-	-	-	-
West Virginia	13	-	-	-	-	-	-	-
Washington	25	-	-	-	-	-	-	-

USA TODAY COACHES TOP 25

School (1st-place)	PS	N19	N26	D3	D10	D17	D24
Virginia (10)	5	4	4	4	3	3	1
Duke (9)	3	1	3	3	2	2	2
Tennessee (7)	6	5	7	7	4	4	3
Michigan (4)	18	8	5	5	5	5	4
Kansas (2)	1	2	2	2	1	1	5
Nevada	9	7	6	6	7	6	6
Michigan State	10	11	8	10	9	8	7
Gonzaga	4	3	1	1	6	9	8
Florida State	15	13	14	11	10	12	9
Virginia Tech	17	14	12	14	13	13	10
Ohio State	-	23	16	17	14	14	t11
Auburn	12	9	t10	9	8	7	t11
Texas Tech	-	-	19	13	11	11	13
North Carolina	7	6	13	12	12	10	14
Kentucky	2	10	9	8	18	18	15
Wisconsin	-	-	22	16	19	17	16
Mississippi State	19	15	25	22	17	16	t17
Arizona State	-	-	-	20	20	19	t17
Houston	-	-	-	-	22	20	19
Marquette	-	-	-	-	-	23	20
Iowa	-	22	15	19	21	21	21
Buffalo	-	25	20	18	15	15	22
Nebraska	25	24	-	25	25	22	23
NC State	-	-	-	-	-	-	24
Indiana	-	-	-	-	-	-	25
Maryland	-	-	-	23	23	24	-
Furman	-	-	-	-	-	25	-
Villanova	8	-	23	21	16	-	-
Kansas State	11	12	t10	15	24	-	-
Purdue	22	19	18	24	-	-	-
Texas	-	-	17	-	-	-	-
Oregon	16	20	21	-	-	-	-
Clemson	23	16	24	-	-	-	-
UCLA	20	17	-	-	-	-	-
TCU	21	18	-	-	-	-	-
LSU	-	21	-	-	-	-	-
West Virginia	13	-	-	-	-	-	-
Syracuse	14	-	-	-	-	-	-
Washington	24	-	-	-	-	-	-

ACTIVE SoCON CAREER LEADERS - (SoCON CAREER RANK)

Points scored

2,038	Fletcher Magee, Wofford, Sr.
1,775	Francis Alonso, UNCG, Sr.
1,354	Zane Najdawi, The Citadel, Sr.
1,085	Cameron Jackson, Wofford, R-Sr.
978	Matt Frierson, The Citadel, Sr.
978	Matt Rafferty, Furman, Sr.

Points scored per game (min. 800 points)

18.20	Fletcher Magee, Wofford, Sr.
15.04	Francis Alonso, UNCG, Sr.
12.65	Zane Najdawi, The Citadel, Sr.
10.19	Matt Rafferty, Furman, Sr.
10.05	Nathan Hoover, Wofford, Jr.

Field-goal percentage (min. 240 made)

.587	Cameron Jackson, Wofford, R-Sr.
.571	Matt Rafferty, Furman, Sr.
.489	Zane Najdawi, The Citadel, Sr.
.455	Fletcher Magee, Wofford, Sr.
.452	Marc Gosselin, Western Carolina, Sr.

3-point field goals made

401	Fletcher Magee, Wofford, Sr.	(2)
341	Francis Alonso, UNCG, Sr.	(5)
276	Matt Frierson, The Citadel, Sr.	
170	Quayson Williams, The Citadel, Sr.	
159	Nathan Hoover, Wofford, Jr.	

3-point field-goal percentage (min. 120 made)

.432	Fletcher Magee, Wofford, Sr.	(10)
.424	Andrew Brown, Furman, Sr.	
.417	Francis Alonso, UNCG, Sr.	
.396	Nathan Hoover, Wofford, Jr.	
.384	Demetrius Troy, UNCG, Sr.	

Free-throw percentage (min. 110 made)

.909	Fletcher Magee, Wofford, Sr.	(1)
.870	Francis Alonso, UNCG, Sr.	(6)
.854	Nathan Hoover, Wofford, Jr.	
.796	Bubba Parham, VMI, So.	
.779	Zane Najdawi, The Citadel, Sr.	

Rebounds

673	Matt Rafferty, Furman, Sr.
621	Marc Gosselin, Western Carolina, Sr.
592	James Dickey, UNCG, Jr.
591	Zane Najdawi, The Citadel, Sr.
555	Cameron Jackson, Wofford, R-Sr.

Rebounds per game (min. 280 rebounds)

7.79	James Dickey, UNCG, Jr.
7.01	Matt Rafferty, Furman, Sr.
6.15	Mladen Armus, ETSU, So.
5.65	Marc Gosselin, Western Carolina, Sr.
5.52	Zane Najdawi, The Citadel, Sr.

Blocked shots

163	Zane Najdawi, The Citadel, Sr.
133	James Dickey, UNCG, Jr.
103	Cameron Jackson, Wofford, R-Sr.
83	Matt Rafferty, Furman, Sr.
47	Marc Gosselin, Western Carolina, Sr.

Steals

157	Josh Sharkey, Samford, Jr.
136	Cameron Jackson, Wofford, R-Sr.
133	Demetrius Troy, UNCG, Sr.
130	Matt Rafferty, Furman, Sr.
109	Quayson Williams, The Citadel, Sr.

Assists

389	Josh Sharkey, Samford, Jr.
366	Demetrius Troy, UNCG, Sr.
269	Francis Alonso, UNCG, Sr.
227	Matt Rafferty, Furman, Sr.
182	Fletcher Magee, Wofford, Sr.

Assists per game (min. 150 assists)

4.86	Josh Sharkey, Samford, Jr.
3.91	Storm Murphy, Wofford, So.
3.30	Demetrius Troy, UNCG, Sr.
2.36	Matt Rafferty, Furman, Sr.
2.28	Francis Alonso, UNCG, Sr.

SoCON RECORD BOOK

INDIVIDUAL

Coaching victories at SoCon school

1.	447	Bob McKillop, DAV	1992-2014
2.	278	Mike Young, WOF	2002-present
3.	243	Mack McCarthy, UTC	1985-97
	243	Burton Shipley, MD	1923-47
5.	230	Bill Reinhart, GW	1935-42; 49-66

Coaching wins per season (min. two seasons)

Avg. Wins		Yrs.	
1.	26.7	187	7 Everett Case, NCSU 1946-53
2.	26.0	52	2 Ben Carnevale, UNC 1944-46
3.	25.3	76*	3 Steve Forbes, ETSU 2015-pr.
4.	24.3	146	6 Fred Schaus, WVU 1954-60
5.	23.8	95	4 John Kresse, CofC 1998-02

* Entering 2018-19 season

3-point field goals made

Game		
1.	15	Keith Veney, Marshall* 12/16/96
	15	Jordan Lyons, FUR* 11/15/18
3.	11	Elton Nesbitt, GSU vs. UTC 1/17/05
	11	Fletcher Magee, WOF at UTC 2/17/18
5.	10	Nine times. This season: Matt Frierson, CIT vs. Johnson 11/14/18 Bubba Parham, VMI at Kentucky 11/18/18

Career

1.	414	Stephen Curry, DAV	2006-09
2.	401	Fletcher Magee, WOF	2015-pr.
3.	396	Andrew Goudelock, CofC	2007-11
4.	358	Donald Sims, APP	2007-11
5.	341	Francis Alonso, UNCG	2015-pr.
6.	312	Karl Cochran, WOF	2011-15
7.	299	Ian Chadwick, WOF	1997-01
8.	295	Zach Urbanus, CIT	2007-11
9.	278	Jake Robinson, WCU	2006-10
10.	276	Matt Frierson, CIT	2015-pr.

3-point field goals attempts

Game		
1.	34	Jordan Lyons, FUR* Nov. 15, 2018
2.	25	Keith Veney, Marshall Dec. 16, 1996

* NCAA record

3-point percentage (min. 120 made)

Career	Pct.	3FG-3FGA	
1.	49.3	223-452	Keith Jennings, ETSU 1989-91
2.	45.2	126-279	Alan Puckett, CIT 1999-02
3.	45.1	146-324	Shawn Reid, FUR 1984-88
4.	44.7	159-356	Brandon Born, UTC 1991-95
5.	44.5	154-346	Derek Rucker, DAV 1985-88
6.	44.0	166-377	D. Denzel-Dyson, SAM 2016-18
7.	44.0	131-298	David Donerlon, WCU 1989-90
8.	43.4	190-438	Peter Anderer, DAV 2000-03
9.	43.2	189-437	Kemp Phillips, APP 1987-90
10.	43.2	401-928	Fletcher Magee, WOF 2015-pr.

Free-throw percentage (min. 200 made)

Career	Pct.	FT-FTA	
1.	90.9	329-362	Fletcher Magee, WOF 2015-pr.
2.	89.3	358-401	Nik Cochran, DAV 2009-13
3.	89.2	545-611	Donald Sims, APP 2007-11
4.	88.9	281-316	Chad Copeland, UTC 1993-94
5.	87.6	479-557	Stephen Curry, DAV 2007-09
6.	87.0	342-393	Francis Alonso, UNCG 2015-pr.
7.	86.6	214-247	Johnny Mitchell, VMI 1967-69
8.	86.4	260-301	Greg White, MAR 1978-81
9.	86.3	253-293	Jordan Strawberry, MER 2014-18
10.	86.3	201-233	Demetre Rivers, MER 2014-18

TEAM

Scoring

Game		
1.	154	Furman vs. The Citadel 1/8/55
2.	149	Furman vs. Newberry 2/13/54
3.	148	The Citadel vs. Mid-Atlantic Christian 11/12/18
4.	146	The Citadel vs. Johnson 11/11/16
5.	144	The Citadel vs. Toccoa Falls 12/7/16
6.	141	Western Carolina vs. Toccoa Falls 1/17/12
7.	137	Davidson vs. Warren Wilson 12/9/91
	137	The Citadel vs. Johnson 11/14/18
9.	133	Western Carolina vs. Toccoa Falls 11/26/01
	133	VMI vs. Mid-Atlantic Christian 12/2/14

Field goals made

Game		
1.	63	Furman vs. Newberry 12/13/54
2.	61	Davidson vs. Warren Wilson 12/10/91
3.	61	Western Carolina vs. Toccoa Falls 11/6/01
4.	57	The Citadel vs. Mid-Atlantic Christian 11/12/18

Field-goal attempts

Game		
1.	116	Furman vs. The Citadel 1/8/55
2.	102	The Citadel vs. USC Aiken 2/17/82
3.	106	The Citadel vs. Johnson 11/11/16
4.	105	VMI vs. Mid-Atlantic Christian 12/2/14
5.	104	The Citadel vs. UMBC 12/19/16
6.	98	Davidson vs. New Hampshire 12/28/62
	98	Western Carolina vs. Toccoa Falls 11/20/08
98	The Citadel vs. Mid-Atlantic Christian	11/12/18

3-point field goals made

Game		
1.	24	VMI vs. Furman 2/12/15
2.	23	The Citadel vs. Mid-Atlantic Christian 11/12/18
	23	The Citadel vs. High Point 11/27/18
4.	22	Ga. Southern vs. Chattanooga 1/17/05
5.	21	Furman vs. Virginia Intermont 12/29/04
	21	VMI vs. Johnson 11/18/14
	21	The Citadel vs. Ogelthorpe 11/10/17
21	Furman vs. North Greenville	11/15/18

3-point field-goal attempts

Game		
1.	57	VMI vs. Mid-Atlantic Christian 12/2/14
2.	55	VMI vs. Marist 12/13/14
3.	51	The Citadel vs. Mid-Atlantic Christian 11/12/18
4.	52	Davidson vs. Colby 11/21/06
5.	50	The Citadel at Air Force 12/2/15
	50	The Citadel vs. Johnson 11/13/16
	50	The Citadel vs. UMBC 12/19/16
8.	49	Furman vs. North Greenville 11/15/18
9.	48	The Citadel vs. Truett McConnell 11/15/16
	48	The Citadel at Western Carolina 2/25/18
48	The Citadel vs. Johnson	11/14/18

Rebounds

Game		
1.	78	George Wash. vs. Georgetown 1968-69
2.	76	Davidson vs. VMI Jan. 8, 1970
3.	70	VMI vs. Mid-Atlantic Christian Dec. 2, 2014
4.	68	Davidson vs. Emory Nov. 9, 2007
5.	67	The Citadel vs. Clemson Nov. 25, 2000
	67	The Citadel vs. Johnson Nov. 13, 2016
7.	65	Ga. Southern vs. UC Davis Nov. 12, 2006
8.	64	ETSU vs. Reinhardt Dec. 3, 2018
9.	63	ETSU vs. UVA-Wise Nov. 18, 2014
63	The Citadel vs. Mid-Atlantic Christian	11/12/18

SPECIALTY STATS LEADERS

50-point games	Ovr.	SoCon
Jordan Lyons, FUR	1	0

40-point games	Ovr.	SoCon
Jordan Lyons, FUR	1	0

30-point games	Ovr.	SoCon
Bubba Parham, VMI	4	0
Matt Frierson, CIT	1	0
Jordan Lyons, FUR	1	0
Ross Cummings, MER	1	0
Francis Alonso, UNCG	1	1
Kyrin Galloway, UNCG	1	0
Kameron Gibson, WCU	1	0
Nathan Hoover, WOF	1	0

20-point games	Ovr.	SoCon
Bubba Parham, VMI	7	0
Francis Alonso, UNCG	6	1
Lew Stallworth, CIT	4	0
Tray Boyd III, ETSU	4	0
Jordan Lyons, FUR	4	1
Matt Rafferty, FUR	4	1
Josh Starkey, SAM	4	0
Fletcher Magee, WOF	4	1
Matt Frierson, CIT	3	0
Kaiden Rice, CIT	3	0
Brandon Austin, SAM	3	0
Kevin Easley, UTC	3	1
Cameron Jackson, WOF	3	0
Clay Mounce, FUR	2	0
Ross Cummings, MER	2	1
Ruben Guerrero, SAM	2	0
Carlos Dotson, WCU	2	1
Kameron Gibson, WCU	2	0
Zane Najdawi, CIT	1	0
Alex Reed, CIT	1	0
Jeromy Rodriguez, ETSU	1	0
Djordje Dimitrijevic, MER	1	0
Kyrin Galloway, UNCG	1	0
Kaleb Hunter, UNCG	1	0
Isaiah Miller, UNCG	1	1
Myron Gordon, SAM	1	0
Keivon Nolan, SAM	1	0
Jerry Johnson Jr., UTC	1	0
Garrett Gilkeson, VMI	1	0
Jake Stephens, VMI	1	0
Matt Halvorsen, WCU	1	0
Nathan Hoover, WOF	1	0

15-rebound games	Ovr.	SoCon
Jeromy Rodriguez, ETSU	3	0
Matt Rafferty, FUR	2	1
Ruben Guerrero, SAM	1	0
Thomas Smallwood, UTC	1	0
Carlos Dotson, WCU	1	0

10-rebound games	Ovr.	SoCon
Jeromy Rodriguez, ETSU	10	0
Matt Rafferty, FUR	6	1
Mladen Armus, ETSU	5	0
Carlos Dotson, WCU	5	1
Robert Allen, SAM	4	0
James Dickey, UNCG	3	0
Ruben Guerrero, SAM	3	1
Tyler Creammer, VMI	3	0
Cameron Jackson, WOF	3	0
Zane Najdawi, CIT	2	0
Lew Stallworth, CIT	2	0
Clay Mounce, FUR	2	0
Marc Gosselin, WCU	2	1
Keve Aluma, WOF	2	1
Hayden Brown, CIT	1	0
Kaelon Harris, CIT	1	0
Alex Reed, CIT	1	0
D'Andre Bernard, ETSU	1	0
Octavien Corley, ETSU	1	0
Fardaws Aimaq, MER	1	0
Ethan Stair, MER	1	1
Jaylen Stowe, MER	1	0
Brandon Austin, SAM	1	0
Josh Sharkey, SAM	1	0
Kevin Easley, UTC	1	0
Thomas Smallwood, UTC	1	0
Garrett Gilkeson, VMI	1	0
Chevez Goodwin, WOF	1	0

15-assist games	Ovr.	SoCon
-----------------	------	-------

10-assist games	Ovr.	SoCon
Lew Stallworth, CIT	3	0
Josh Starkey, SAM	2	0
Quayson Williams, CIT	1	0
Alex Hunter, FUR	1	1
Donovann Toatley, UTC	1	0
Greg Parham, VMI	1	0

5-block games	Ovr.	SoCon
Zane Najdawi, CIT	1	0
Octavien Corley, ETSU	1	0

Double-doubles	Ovr.	SoCon
Jeromy Rodriguez, ETSU	7	0
Matt Rafferty, FUR	6	1
Lew Stallworth, CIT [^]	5	1
Carlos Dotson, WCU	5	1
Josh Starkey, SAM+	3	0
Cameron Jackson, WOF	3	0
Zane Najdawi, CIT	2	0
Clay Mounce, FUR	2	1
Ruben Guerrero, SAM	3	1
Hayden Brown, CIT	1	0
Mladen Armus, ETSU	1	0
Alex Hunter, FUR*	1	1
Ethan Stair, MER	1	1
Jaylen Stowe, MER	1	0
James Dickey, UNCG	1	0
Robert Allen, SAM	1	0
Brandon Austin, SAM	1	0
Thomas Smallwood, UTC	1	0
Tyler Creammer, VMI	1	0
Garrett Gilkeson, VMI	1	0
Greg Parham, VMI*	1	0
Marc Gosselin, WCU	1	0
Chevez Goodwin, WOF	1	0

20/15 games	Ovr.	SoCon
Jeromy Rodriguez, ETSU	1	0
Ruben Guerrero, SAM	1	0

20/10 games	Ovr.	SoCon
Matt Rafferty, FUR	2	0
Ruben Guerrero, SAM	2	0
Zane Najdawi, CIT	1	0
Lew Stallworth, CIT	1	0
Jeromy Rodriguez, ETSU	1	0
Clay Mounce, FUR	1	0
Brandon Austin, SAM	1	0
Josh Starkey, SAM*	1	0
Carlos Dotson, WCU	1	1

[^] 3 nonconference dbl-dbls were points/assists
⁺ 2 nonconference dbl-dbls were points/assists
 * points/assists

SoCon 3-POINT PROWESS

• Three league players have hit at least 10 3-pointers in a game this season, highlighted by Furman's Jordan Lyons matching the SoCon and NCAA Division I records with 15 against North Greenville on Nov. 13. The Citadel's Matt Frierson hit a school-record 10 in a win over Johnson University on Nov. 14 and VMI's Bubba Parham hit a school-record 10 in a loss at No. 10 Kentucky on Nov. 18. The Keydets hit 19 3s in the contest, the most ever against Kentucky and a Rupp Arena record.

• The Citadel has hit 23 3-pointers twice this season, falling one shy of the SoCon record both times. The Bulldogs set their school record with 23 against Mid-Atlantic Christian on Nov. 12 and matched it against High Point on Nov. 27.

• Furman matched its school record with 21 3-pointers against North Greenville on Nov. 13.

• The Citadel leads NCAA Division I with 14.1 made 3-pointers per game this season. The Bulldogs finished last season averaging 12.1 made 3-pointers per game, which was second in DI. Wofford finished fifth in 3-point percentage at 41.3.

• Wofford's Fletcher Magee is 10th in SoCon annals with a career 3-point percentage of 43.2 (see chart on page 4).

• Magee has 401 career 3s, good for second in SoCon history (see chart on page 3), and UNCG's Francis Alonso (338) is fifth. Magee is currently 13 back of record-holder Stephen Curry of Davidson (2006-09), while Alonso is 17 back of fourth-place Donald Sims of Appalachian State (2007-11).

• Six SoCon student-athletes have active streaks of at least 10 games with a made 3-pointer. The Citadel's Frierson has the longest active streak in the league at 49 games after Wofford's Magee saw his 60-game streak snapped with an 0-for-9 effort at No. 2 Kansas on Dec. 4.

Consecutive games with a 3-pointer				
Player, school	'18-'19	'17-'18	'16-'17	Total
Matt Frierson, The Citadel	11	32	6	49
Francis Alonso, UNCG	14	33	x	47
Matt Halvorsen, WCU	14	x	x	14
Patrick Good, ETSU	13	x	x	13
Jerry Johnson Jr., UTC	10	x	x	10
Austin Vereen, VMI*		10	x	10

* has yet to play this season

• Frierson, whose 114 3-pointers last season were good for 10th in SoCon history, is on pace for 153 this season, a mark that would rank second in SoCon history and fourth in NCAA Division I history.

With 148 made 3s last season, Magee finished second on the SoCon's single-season chart, trailing only Stephen Curry's NCAA-record 162 in 2007-08 in SoCon history. Magee's total was fifth in a season in DI history.

Single-season 3-pointers, SoCon history		
162	Stephen Curry, Davidson	2007-08
148	Fletcher Magee, Wofford	2017-18
135	Stephen McDowell, Chattanooga	2008-09
131	Andrew Goudebeck, Col. of Charleston	2010-11
130	Keith Veney, Marshall	1996-97
130	Stephen Curry, Davidson	2008-09
123	Donald Sims, Appalachian State	2009-10
122	Stephen Curry, Davidson	2006-07
118	Keddrick Mays, Chattanooga	2006-07
114	Matt Frierson, The Citadel	2017-18

Single-season 3-pointers, NCAA history		
162	Stephen Curry, Davidson	2007-08
158	Darrin Fitzgerald, Butler	1986-87
155	Akeem Richmond, East Carolina	2013-14
152	Freddie Banks, UNLV	1986-87
148	Fletcher Magee, Wofford	2017-18

SoCON vs. OTHER CONFERENCES

American Athletic (1-1)

11/14 SMU 98, Western Carolina 65
11/24 The Citadel 84, South Florida 81

Atlantic Coast (0-7)

11/6 #22 Clemson 100, The Citadel 80
11/6 #8 North Carolina 78, Wofford 67
11/9 Pittsburgh 94, VMI 55
11/24 NC State 78, Mercer 74
11/27 Wake Forest 71, Western Carolina 64
12/5 #15 Virginia Tech 89, VMI 68
12/5 NC State 100, Western Carolina 67

Atlantic Sun (6-1)

11/6 Samford 91, North Alabama 74
11/12 Samford 74, Kennesaw State 60
11/18 Jacksonville 74, Chattanooga 66
(Mobile, Ala.)
11/23 VMI 87, Stetson 79 (OT)
11/24 Western Carolina 77, Jacksonville 65
12/15 UNCG 53, North Alabama 48
12/21 VMI 89, North Alabama 68

Big 12 (0-3)

11/16 Texas 97, The Citadel 69
11/18 Oklahoma 75, Wofford 64
12/4 #2 Kansas 72, Wofford 47

Big East (1-1)

11/11 Creighton 75, ETSU 69
11/17 Furman 76, No. 8 Villanova 68 (OT)

Big South (12-3)

11/10 Wofford 68, High Point 60
11/13 Furman 88, Gardner-Webb 86 (OT)
11/14 VMI 78, USC Upstate 72
11/17 ETSU 76, Winthrop 74
11/25 Furman 65, UNC Asheville 51
11/27 The Citadel 112, High Point 87
12/1 Longwood 65, VMI 45
12/8 Western Carolina 71, UNC Asheville 59
12/8 #25 Furman 74, USC Upstate 60
12/11 #23 Furman 77, Charleston Southern 69
12/12 Presbyterian 103, VMI 70
12/15 High Point 86, Western Carolina 59
12/15 Wofford 92, UNC Asheville 49
12/18 The Citadel 82, Campbell 76
12/18 UNCG 65, Radford 58
12/29 Longwood at The Citadel, 1 p.m.

Big Ten (0-4)

11/20 #23 Ohio State 68, Samford 50
11/23 #8 Michigan 83, Chattanooga 55
12/15 Illinois 73, ETSU 55
12/18 #23 Iowa 78, Western Carolina 60

Colonial (7-1)

11/10 Coll. of Charleston 77, Western Carolina 74
11/13 UNCG 82, UNCW 61
11/20 The Citadel 91, James Madison 82 (OT)
11/23 UNCG 84, Delaware 65
12/4 #25 Furman 98, Elon 77
12/7 UNCG 75, Elon 74
12/15 #23 Furman 93, UNCW 50
12/21 Mercer 77, UNCW 73

Conference USA (2-3)

11/6 Chattanooga 80, Charlotte 69
11/6 UAB 75, Mercer 67
11/21 Southern Miss 68, Western Carolina 63
(Cancun, Mexico)
11/24 UNCG 80, Louisiana Tech 73
(Newark, Del.)
12/5 Florida Atlantic 68, Mercer 64

Horizon (1-1)

11/7 Wright State 96, Western Carolina 73
11/18 Samford 73, Cleveland State 60

Ivy (0-0)

12/29 Mercer vs. Harvard, 1:30 p.m.
(Atlanta, Ga.)

Mid-American (0-1)

12/21 Bowling Green 73, Western Carolina 52

Mid-Eastern Athletic (6-0)

11/6 UNCG 74, North Carolina A&T 66
11/20 Mercer 80, Maryland Eastern Shore 42
11/21 Wofford 98, Coppin State 65
11/25 Samford 77, South Carolina State 60
12/12 UNCG 77, Coppin State 54
12/22 ETSU 89, Norfolk State 61
(El Paso, Texas)

Missouri Valley (1-0)

11/9 Furman 60, Loyola Chicago 58

Mountain West (1-0)

12/21 ETSU 76, Wyoming 53
(El Paso, Texas)

Non-Division I (23-0)

11/6 Furman 102, Bob Jones 48
11/6 VMI 89, Washington College 56
11/8 ETSU 109, Hiwassee 44
11/9 Mercer 105, Piedmont 52
11/11 VMI 98, Goucher 34
11/12 The Citadel 148, Mid-Atlantic Christian 75
11/13 Chattanooga 92, Cumberland 61
11/13 Wofford 95, Carver 34
11/14 The Citadel 137, Johnson 60
11/14 Samford 66, Miles College 57
11/15 Furman 107, North Greenville 67
11/16 UNCG 105, Johnson & Wales 57
11/17 Western Carolina 94, Hiwassee 55
11/20 VMI 106, Kentucky Christian 80
11/21 Furman 74, Southern Wesleyan 57
11/23 Wofford 97, Mars Hill 46
11/27 Mercer 90, Brewton-Parker 65
11/27 UNCG 111, Greensboro College 33
11/27 Chattanooga 95, Hiwassee 62
12/3 ETSU 107, Reinhardt 60
12/5 The Citadel 127, Johnson & Wales 93
12/6 Wofford 112, Kentucky Christian 58
12/21 Chattanooga 79, Bryan 45

Ohio Valley (6-5)

11/9 Samford 92, Jacksonville State 72
11/10 Eastern Kentucky 81, Chattanooga 78
11/16 Mercer 77, UT Martin 60
11/17 Southeast Missouri 63, Chattanooga 42
(Mobile, Ala.)
11/20 Jacksonville State 84, Western Carolina 53
(Cancun, Mexico)
11/29 Belmont 99, Samford 93 (OT)
12/1 Chattanooga 71, Tennessee Tech 60
12/8 ETSU 80, UT Martin 62
12/13 Samford 77, Morehead State 72 (OT)
12/15 The Citadel 86, Southeast Missouri 74
12/18 UT Martin 75, Chattanooga 72

Pac-12 (0-0)

11/16 Wofford at Stanford, canc.

Patriot (0-1)

11/27 American 74, VMI 64

American Athletic.....	1-1
Atlantic Coast.....	0-7
Atlantic Sun.....	6-1
Big 12.....	0-3
Big East.....	1-1
Big South.....	12-3
Big Ten.....	0-4
Colonial.....	7-1
Conference USA.....	2-3
Horizon.....	1-1
Independent.....	0-0
Ivy.....	0-0
Mid-American.....	0-1
Mid-Eastern Athletic.....	6-0
Missouri Valley.....	1-0
Mountain West.....	1-0
Non-Division I.....	23-0
Ohio Valley.....	6-5
Pac-12.....	0-0
Patriot.....	0-1
Southeastern.....	1-8
Southland.....	2-0
Southwestern Athletic.....	2-0
Summit.....	2-0
Sun Belt.....	2-5
Western Athletic.....	1-0

Total.....	77-45
Home.....	52-6
Away.....	23-35
Neutral.....	3-4
vs. Top 25.....	1-12

Southeastern (1-8)

11/9 #23 LSU 97, UNCG 91
11/18 #10 Kentucky 92, VMI 82
11/26 Wofford 81, South Carolina 61
12/1 #9 Kentucky 78, UNCG 61
12/16 Ole Miss 90, Chattanooga 70
12/18 Florida 71, Mercer 63
12/19 #3 Tennessee 83, Samford 70
12/19 #17 Mississippi State 98, Wofford 87
12/21 LSU 75, #24 Furman 57

Southland (2-0)

11/20 ETSU 77, Sam Houston State 63
12/17 Samford 85, Houston Baptist 61

Southwestern Athletic (2-0)

11/19 UNCG 74, Prairie View A&M 66
12/9 Samford 77, Alabama A&M 59

Summit (2-0)

11/23 Samford 74, Purdue Fort Wayne 66
11/24 ETSU 79, North Dakota State 61

Sun Belt (2-5)


11/6 Georgia State 74, ETSU 68
11/13 Georgia State 62, Mercer 60
11/16 South Alabama 73, Chattanooga 54
11/27 ETSU 69, Georgia Southern 64
12/8 Georgia Southern 89, Mercer 74
12/9 Wofford 82, Coastal Carolina 71
12/12 Georgia State 95, Chattanooga 88

Western Athletic (1-0)

11/19 ETSU 86, Chicago State 61

Home teams underlined All times Eastern


2018-19 SoCon BASKETBALL SCHEDULES (ALL TIMES EASTERN)



The Citadel (9-2, 1-0 SoCon)

N6	at No. 22 Clemson (ACC Network Extra)	L, 80-100
N12	MID-ATLANTIC CHRISTIAN# (ESPN+)	W, 148-75
N14	JOHNSON UNIVERSITY# (ESPN3)	W, 137-60
N16	at Texas# (Longhorn Network)	L, 69-97
N20	at James Madison (Madison)	W, 91-82 (OT)
N24	at South Florida (ESPN3)	W, 84-81
N27	HIGH POINT (ESPN+)	W, 112-87
D1	*MERCER (ESPN+)	W, 79-69
D5	JOHNSON & WALES (ESPN3)	W, 127-93
D15	SOUTHEAST MISSOURI (ESPN+)	W, 86-74
D18	at Campbell (ESPN+)	W, 82-76
D29	LONGWOOD (ESPN3)	1 p.m.
J3	*at Wofford (ESPN+)	7 p.m.
J5	*at Furman (ESPN3)	4 p.m.
J10	*ETSU (ESPN+)	7 p.m.
J12	*WESTERN CAROLINA (Nexstar/ESPN+)	1 p.m.
J17	*at Samford (ESPN+)	8 p.m.
J19	*at Chattanooga (ESPN3)	4:30 p.m.
J24	*at UNCG (ESPN+)	7 p.m.
J26	*VMI (ESPN+)	1 p.m.
J31	*FURMAN (ESPN+)	7 p.m.
F2	*WOFFORD (Nexstar/ESPN3)	1 p.m.
F9	*at Mercer (ESPN3)	4 p.m.
F14	*at ETSU (ESPN3)	7 p.m.
F16	*at Western Carolina (ESPN+)	2 p.m.
F21	*CHATTANOOGA (ESPN3)	7 p.m.
F23	*SAMFORD (Nexstar/ESPN3)	1 p.m.
F28	*UNCG (ESPN+)	11:30 a.m.
M2	*at VMI (Nexstar/ESPN+)	1 p.m.
M8-11	at SoCon Championship (Asheville, N.C.)	


* - Southern Conference game
- Continental Tire Las Vegas Invitational (campus sites)



ETSU (10-4, 0-1 SoCon)

N6	at Georgia State# (ESPN+)	L, 68-74
N8	HIWASSEE (ESPN+)	W, 109-44
N11	at Creighton# (FS1)	L, 69-75
N17	at Winthrop (ESPN+)	W, 76-74
N19	CHICAGO STATE# (ESPN+)	W, 86-61
N20	SAM HOUSTON STATE# (ESPN3)	W, 77-63
N24	NORTH DAKOTA STATE (ESPN+)	W, 79-61
N27	at Georgia Southern (ESPN+)	W, 69-64
D1	*at Wofford (ESPN+)	L, 62-79
D3	REINHARDT (ESPN3)	W, 107-60
D8	UT MARTIN (ESPN+)	W, 80-62
D15	at Illinois (Big Ten Network Plus)	L, 55-73
D21	vs. Wyoming%	W, 76-53
D22	vs. Norfolk State%	W, 89-61
D29	*FURMAN (ESPN+)	4 p.m.
J3	*SAMFORD (ESPN3)	7 p.m.
J5	*CHATTANOOGA (ESPN+)	4 p.m.
J10	*at The Citadel (ESPN+)	7 p.m.
J12	*at Mercer (ESPN3)	4:30 p.m.
J17	*VMI (ESPN+)	7 p.m.
J19	*UNCG (ESPN3)	4 p.m.
J26	*at Western Carolina (ESPN3)	7 p.m.
J31	*at Samford (ESPN3)	7:30 p.m.
F2	*at Chattanooga (ESPN3)	4:30 p.m.
F7	*WOFFORD (ESPN+)	7 p.m.
F9	*at Furman (Nexstar/ESPN+)	4 p.m.
F14	*THE CITADEL (ESPN3)	7 p.m.
F16	*MERCER (ESPN3)	4 p.m.
F21	*at VMI (ESPN+)	7 p.m.
F24	*at UNCG (ESPN+)	3 p.m.
M2	*WESTERN CAROLINA (ESPN+)	4 p.m.
M8-11	at SoCon Championship (Asheville, N.C.)	


* - Southern Conference game
- Cayman Islands Classic (campus sites)
% - WestStar Bank Don Haskins Sun Bowl Inv. (El Paso, Texas)



Furman (12-1, 1-0 SoCon)

N6	BOB JONES (ESPN+)	W, 102-48
N9	at Loyola Chicago (NBCSC/ESPN3)	W, 60-58
N13	GARDNER-WEBB (ESPN+)	W, 88-86 (OT)
N15	NORTH GREENVILLE# (ESPN3)	W, 107-67
N17	at No. 8 Villanova# (FS2)	W, 76-68 (OT)
N21	SOUTHERN WESLEYAN# (ESPN3)	W, 74-57
N25	at UNC Asheville (ESPN+)	W, 65-51
D1	*WESTERN CAROLINA (ESPN+)	W, 90-88 (2OT)
D4	at Elon (Phoenix All-Access)	W, 98-77
D8	at USC Upstate (ESPN+)	W, 74-60
D11	CHARLESTON SOUTHERN (ESPN3)	W, 77-69
D15	UNCW (ESPN+)	W, 93-50
D21	at LSU (SEC Network+)	L, 57-75
D29	*at ETSU (ESPN+)	4 p.m.
J3	*MERCER (ESPN+)	7 p.m.
J5	*THE CITADEL (ESPN3)	4 p.m.
J10	*at VMI (ESPN3)	7 p.m.
J12	*at UNCG (ESPN3)	5 p.m.
J19	*at Wofford (CW62/ESPN3)	7 p.m.
J24	*CHATTANOOGA (ESPN+)	7 p.m.
J26	*SAMFORD (ESPN3)	4:30 p.m.
J31	*at The Citadel (ESPN+)	7 p.m.
F2	*at Mercer (ESPN+)	4 p.m.
F7	*at Western Carolina (ESPN3)	7:30 p.m.
F9	*ETSU (Nexstar/ESPN+)	4 p.m.
F14	*UNCG (ESPN+)	7:30 p.m.
F16	*VMI (ESPN3)	4:30 p.m.
F23	*WOFFORD (ESPN3)	4 p.m.
F28	*at Samford (ESPN+)	7:30 p.m.
M2	*at Chattanooga (ESPN+)	2 p.m.
M8-11	at SoCon Championship (Asheville, N.C.)	


* - Southern Conference game
- Advocare Invitational (campus sites)



Mercer (5-7, 0-1 SoCon)

N6	at UAB	L, 67-75
N9	PIEDMONT (ESPN3)	W, 105-52
N13	at Georgia State (ESPN+)	L, 60-62
N16	UT MARTIN# (ESPN3)	W, 77-60
N20	MARYLAND EASTERN SHORE# (ESPN+)	W, 80-42
N24	at NC State# (ACC Network Extra)	L, 74-78
N27	BREWTON-PARKER (ESPN3)	W, 90-65
D1	*at The Citadel (ESPN+)	L, 69-79
D5	at Florida Atlantic (CUSA.TV)	L, 64-68
D8	GEORGIA SOUTHERN (ESPN3)	L, 74-89
D18	at Florida (SEC Network)	L, 63-71
D21	UNCW (ESPN+)	W, 77-73
D29	vs. Harvard^	1:30 p.m.
J3	*at Furman (ESPN+)	7 p.m.
J5	*at Wofford (Nexstar/ESPN3)	7 p.m.
J10	*WESTERN CAROLINA (ESPN+)	7 p.m.
J12	*ETSU (ESPN3)	4:30 p.m.
J17	*at Chattanooga (ESPN3)	8 p.m.
J19	*at Samford (ESPN3)	3 p.m.
J24	*VMI (ESPN+)	7:30 p.m.
J26	*at UNCG (ESPN+)	5 p.m.
J31	*WOFFORD (ESPN+)	7 p.m.
F2	*FURMAN (ESPN+)	4 p.m.
F9	*THE CITADEL (ESPN3)	4 p.m.
F14	*at Western Carolina (ESPN+)	7 p.m.
F16	*at ETSU (ESPN3)	4 p.m.
F21	*SAMFORD (ESPN+)	7 p.m.
F23	*CHATTANOOGA (ESPN3)	4 p.m.
F28	*at VMI (ESPN3)	7 p.m.
M2	*UNCG (ESPN+)	4:30 p.m.
M8-11	at SoCon Championship (Asheville, N.C.)	


* - Southern Conference game
- Wolfpack Classic (campus sites)
^ - Atlanta, Ga.



UNCG (12-2, 1-0 SoCon)

N6	at North Carolina A&T	W, 74-66
N9	at No. 23 LSU (SEC Network+)	L, 91-97
N13	at UNCW	W, 82-61
N16	JOHNSON & WALES# (SDN/Roku)	W, 105-57
N19	PRAIRIE VIEW A&M (ESPN+)	W, 74-66
N23	at Delaware# (YouTube)	W, 84-65
N24	vs. Louisiana Tech^	W, 80-73
N27	GREENSBORO COLLEGE# (SDN/Roku)	W, 111-33
D1	at No. 10 Kentucky (ESPN2)	L, 61-78
D7	at Elon (Phoenix All-Access)	W, 75-74
D12	COPPIN STATE (ESPN3)	W, 77-54
D15	NORTH ALABAMA& (ESPN+)	W, 53-48
D18	RADFORD (ESPN+)	W, 65-58
D22	*at Samford (ESPN+)	W, 83-75
D29	*CHATTANOOGA (ESPN+)	5 p.m.
J5	*at VMI (ESPN+)	7 p.m.
J10	*WOFFORD (ESPN3)	7 p.m.
J12	*FURMAN (ESPN3)	5 p.m.
J17	*at Western Carolina (ESPN+)	7:30 p.m.
J19	*at ETSU (ESPN3)	4 p.m.
J24	*THE CITADEL (ESPN+)	7 p.m.
J26	*MERCER (ESPN+)	5 p.m.
J31	*VMI (ESPN3)	7 p.m.
F7	*SAMFORD (ESPN+)	7 p.m.
F9	*at Chattanooga (ESPN+)	7 p.m.
F14	*at Furman (ESPN+)	7:30 p.m.
F16	*at Wofford (Nexstar/ESPN+)	7 p.m.
F21	*WESTERN CAROLINA (ESPN+)	7 p.m.
F24	*ETSU (ESPN+)	3 p.m.
F28	*at The Citadel (ESPN+)	11:30 a.m.
M2	*at Mercer (ESPN+)	4:30 p.m.
M8-11	at SoCon Championship (Asheville, N.C.)	

* - Southern Conference game
- Delaware Invitational (campus sites)
^ - Delaware Invitational (Newark, Del.)
& - Fleming Gymnasium




Samford (10-4, 0-1 SoCon)

N6	NORTH ALABAMA (ESPN3)	W, 91-74
N9	JACKSONVILLE STATE (ESPN3)	W, 92-72
N12	KENNESAW STATE (ESPN+)	W, 74-60
N14	MILES COLLEGE (ESPN3)	W, 66-57
N18	at Cleveland State# (ESPN+)	W, 73-60
N20	at No. 23 Ohio State# (BigTen2Go)	L, 50-68
N23	at Purdue Fort Wayne# (Mastodon All-Access)	W, 74-66
N25	SOUTH CAROLINA STATE# (ESPN+)	W, 77-60
N29	BELMONT (ESPN+)	L, 93-99 (OT)
D9	at Alabama A&M	W, 77-59
D13	MOREHEAD STATE (ESPN+)	W, 77-72 (OT)
D17	HOUSTON BAPTIST (ESPN+)	W, 85-61
D19	at No. 3 Tennessee (SEC Network+)	L, 70-83
D22	*UNCG (ESPN+)	L, 75-83
D29	*VMI (ESPN3)	3 p.m.
J3	*at ETSU (ESPN3)	7 p.m.
J5	*at Western Carolina (ESPN+)	2 p.m.
J12	*at Chattanooga (ESPN3)	4:30 p.m.
J17	*THE CITADEL (ESPN+)	8 p.m.
J19	*MERCER (ESPN3)	3 p.m.
J24	*at Wofford (ESPN+)	7 p.m.
J26	*at Furman (ESPN3)	4:30 p.m.
J31	*ETSU (ESPN3)	7:30 p.m.
F2	*WESTERN CAROLINA (ESPN3)	3 p.m.
F7	*at UNCG (ESPN+)	7 p.m.
F9	*at VMI (ESPN+)	1 p.m.
F16	*CHATTANOOGA (ESPN+)	5 p.m.
F21	*at Mercer (ESPN+)	7 p.m.
F23	*at The Citadel (Nexstar/ESPN3)	1 p.m.
F28	*FURMAN (ESPN+)	7:30 p.m.
M2	*WOFFORD (ESPN3)	2 p.m.
M8-11	at SoCon Championship (Asheville, N.C.)	

* - Southern Conference game
- Buckeye Basketball Classic (campus sites)


2018-19 SoCon BASKETBALL SCHEDULES (ALL TIMES EASTERN)



Chattanooga (6-8, 1-0 SoCon)

N6	at Charlotte (CUSA-TV)	W, 80-69
N10	EASTERN KENTUCKY	L, 78-81
N13	CUMBERLAND# (ESPN+)	W, 92-61
N16	at South Alabama# (ESPN+)	L, 54-73
N17	vs. Southeast Missouri^	L, 42-63
N18	vs. Jacksonville^	L, 66-74
N23	at No. 8 Michigan (Big Ten Network)	L, 55-83
N27	HIWASSEE (ESPN3)	W, 95-62
D1	TENNESSEE TECH (ESPN+)	W, 71-60
D9	*VMI (ESPN+)	W, 83-65
D12	at Georgia State (ESPN+)	L, 88-95
D16	at Ole Miss (SEC Network)	L, 70-90
D18	at UT Martin (ESPN+)	L, 72-75
D21	BRYAN (ESPN+)	W, 79-45
D29	*at UNCG (ESPN+)	5 p.m.
J3	*at Western Carolina (ESPN3)	7 p.m.
J5	*at ETSU (ESPN+)	4 p.m.
J12	*SAMFORD (ESPN3)	4:30 p.m.
J17	*MERCER (ESPN3)	8 p.m.
J19	*THE CITADEL (ESPN3)	4:30 p.m.
J24	*at Furman (ESPN+)	7 p.m.
J26	*at Wofford (Nexstar/ESPN+)	7 p.m.
J31	*WESTERN CAROLINA (ESPN+)	8 p.m.
F2	*ETSU (ESPN3)	4:30 p.m.
F7	*at VMI (ESPN3)	7 p.m.
F9	*UNCG (ESPN+)	7 p.m.
F16	*at Samford (ESPN+)	5 p.m.
F21	*at The Citadel (ESPN3)	7 p.m.
F23	*at Mercer (ESPN3)	4 p.m.
F28	*WOFFORD (ESPN+)	7 p.m.
M2	*FURMAN (ESPN+)	2 p.m.
M8-11	at SoCon Championship (Asheville, N.C.)	


* - Southern Conference game
- Goldie and Herman Ungar Classic (campus sites)
^ - Goldie and Herman Ungar Classic (Mobile, Ala.)



VMI (6-7, 0-1 SoCon)

N6	WASHINGTON COLLEGE (SDN/Roku)	W, 89-56
N9	at Pittsburgh (ACC Network Extra)	L, 55-94
N11	GOUCHER# (SDN/Roku)	W, 98-34
N14	USC UPSTATE (ESPN+)	W, 78-72
N18	at No. 10 Kentucky# (SEC Network)	L, 82-92
N20	KENTUCKY CHRISTIAN# (ESPN3)	W, 106-80
N23	at Stetson (ESPN+)	W, 87-79 (OT)
N27	AMERICAN (ESPN3)	L, 64-74
D1	at Longwood (ESPN+)	L, 45-65
D5	at No. 15 Virginia Tech (ACC Network Extra)	L, 68-89
D9	*at Chattanooga (ESPN+)	L, 65-83
D12	at Presbyterian (ESPN+)	L, 70-103
D21	NORTH ALABAMA (ESPN+)	W, 89-68
D29	*at Samford (ESPN3)	3 p.m.
J5	*UNCG (ESPN+)	1 p.m.
J10	*FURMAN (ESPN3)	7 p.m.
J12	*WOFFORD (ESPN+)	1 p.m.
J17	*at ETSU (ESPN+)	7 p.m.
J19	*WESTERN CAROLINA (Nexstar/ESPN+)	1 p.m.
J24	*at Mercer (ESPN+)	7:30 p.m.
J26	*at The Citadel (ESPN+)	1 p.m.
J31	*at UNCG (ESPN3)	7 p.m.
F7	*CHATTANOOGA (ESPN3)	7 p.m.
F9	*SAMFORD (ESPN+)	1 p.m.
F14	*at Wofford (ESPN+)	7 p.m.
F16	*at Furman (ESPN3)	4:30 p.m.
F21	*ETSU (ESPN+)	7 p.m.
F23	*at Western Carolina (ESPN3)	7:30 p.m.
F28	*MERCER (ESPN3)	7 p.m.
M2	*THE CITADEL (Nexstar/ESPN+)	1 p.m.
M8-11	at SoCon Championship (Asheville, N.C.)	


* - Southern Conference game
- Ohio Valley Hardwood Showcase (campus sites)



Western Carolina (3-11, 0-1 SoCon)

N7	at Wright State# (ESPN+)	L, 73-96
N10	COLLEGE OF CHARLESTON (ESPN3)	L, 74-77
N14	at SMU# (PonyUp TV)	L, 65-98
N17	HIWASSEE	W, 94-55
N20	vs. Jacksonville State^ (CBS Digital)	L, 53-84
N21	vs. Southern Miss^ (CBS Digital)	L, 63-68
N24	JACKSONVILLE	W, 77-65
N27	at Wake Forest (ACC Network Extra)	L, 64-71
D1	*at Furman (ESPN+)	L, 88-90 (2OT)
D5	at NC State (ACC Network Extra)	L, 67-100
D8	at UNC Asheville (ESPN+)	W, 71-59
D15	at High Point (ESPN+)	L, 59-86
D18	at No. 23 Iowa (Big Ten Network)	L, 60-78
D21	at Bowling Green (WBGUTV)	L, 52-73
D29	*WOFFORD (ESPN+)	12 p.m.
J3	*CHATTANOOGA (ESPN3)	7 p.m.
J5	*SAMFORD (ESPN+)	2 p.m.
J10	*at Mercer (ESPN+)	7 p.m.
J12	*at The Citadel (Nexstar/ESPN+)	1 p.m.
J17	*UNCG (ESPN+)	7:30 p.m.
J19	*at VMI (Nexstar/ESPN+)	1 p.m.
J26	*ETSU (ESPN3)	7 p.m.
J31	*at Chattanooga (ESPN+)	8 p.m.
F2	*at Samford (ESPN3)	3 p.m.
F7	*FURMAN (ESPN3)	7:30 p.m.
F9	*at Wofford (ESPN+)	7 p.m.
F14	*MERCER (ESPN+)	7 p.m.
F16	*THE CITADEL (ESPN+)	2 p.m.
F21	*at UNCG (ESPN+)	7 p.m.
F23	*VMI (ESPN3)	7:30 p.m.
M2	at ETSU (ESPN+)	4 p.m.
M8-11	at SoCon Championship (Asheville, N.C.)	

* - Southern Conference game
- Cancun Challenge (campus sites)
^ - Cancun Challenge (Cancun, Mexico)



Wofford (9-4, 1-0 SoCon)

N6	No. 8 NORTH CAROLINA (ESPN2)	L, 67-78
N10	at High Point (ESPN+)	W, 68-60
N13	CARVER (SDN/Roku)	W, 95-34
N16	at Stanford# (Pac-12 Networks)	canc.
N18	at Oklahoma# (Fox Sports Oklahoma)	L, 64-75
N21	COPPIN STATE# (ESPN3)	W, 98-65
N23	MARS HILL# (SDN/Roku)	W, 97-46
N26	at South Carolina (SEC Network+)	W, 81-61
D1	*ETSU (ESPN+)	W, 79-62
D4	at No. 2 Kansas (ESPN+)	L, 47-72
D6	KENTUCKY CHRISTIAN (SDN/Roku)	W, 112-58
D9	COASTAL CAROLINA (ESPN+)	W, 82-71
D15	UNC ASHEVILLE (ESPN+)	W, 92-49
D19	at No. 17 Mississippi State (SEC Network+)	L, 87-98
D29	*at Western Carolina (ESPN+)	12 p.m.
J3	*THE CITADEL (ESPN+)	7 p.m.
J5	*MERCER (Nexstar/ESPN3)	7 p.m.
J10	*at UNCG (ESPN3)	7 p.m.
J12	*at VMI (ESPN+)	1 p.m.
J19	*FURMAN (CW62/ESPN3)	7 p.m.
J24	*SAMFORD (ESPN+)	7 p.m.
J26	*CHATTANOOGA (Nexstar/ESPN+)	7 p.m.
J31	*at Mercer (ESPN+)	7 p.m.
F2	*at The Citadel (Nexstar/ESPN3)	1 p.m.
F7	*at ETSU (ESPN+)	7 p.m.
F9	*WESTERN CAROLINA (ESPN+)	7 p.m.
F14	*VMI (ESPN+)	7 p.m.
F16	*UNCG (Nexstar/ESPN+)	7 p.m.
F23	*at Furman (ESPN3)	4 p.m.
F28	*at Chattanooga (ESPN+)	7 p.m.
M2	*at Samford (ESPN3)	2 p.m.
M8-11	at SoCon Championship (Asheville, N.C.)	

* - Southern Conference game
- Bad Boy Mowers Battle 4 Atlantis (campus sites)

Southern Conference men's basketball media relations information

<p>The Citadel (CitadelSports.com) Milledge Austin (maustin7@citadel.edu) Office: 843-953-6567</p> <p>ETSU (ETSUBucs.com) Kevin Brown (brownk@etsu.edu) Office: 423-439-5263</p> <p>Furman (FurmanPaladins.com) Jordan Caskey (jordan.caskey@furman.edu) Office: 864-294-3065</p> <p>Mercer (MercerBears.com) Will Tharp (tharp_wb@mercer.edu) Office: 478-301-5218</p> <p>UNCG (UNCGSpartans.com) Stephen Czarda (s_czarda@uncg.edu) Office: 336-334-5615</p> <p>Samford (SamfordSports.com) Joey Mullins (jimmulli1@samford.edu) Office: 205-726-2799</p>	<p>Chattanooga (GoMocs.com) Jim Horten (james-horten@utc.edu) Office: 423-425-2350</p> <p>VMI (VMIKeydets.com) Wade Branner (brannerwh@vmi.edu) Office: 540-464-7515</p> <p>Western Carolina (CatamountSports.com) Steven Grandy (sgrandy@email.wcu.edu) Office: 828-227-2655</p> <p>Wofford (WoffordTerriers.com) Phil Marcello (marcellopr@wofford.edu) Office: 864-597-4092</p> <p>Southern Conference (SoConSports.com) Phil Perry (pperry@socon.org) Office: 864-591-5100 // Cell: 864-525-5174</p>
---	---

2018-19 Southern Conference
CONFERENCE BASKETBALL STATISTICS
Through games of Dec 27, 2018 (All games)

SCORING OFFENSE	G	W-L	Pts	Avg/G
1. The Citadel	11	9-2	1095	99.5
2. Wofford	13	9-4	1069	82.2
3. Furman	13	12-1	1061	81.6
4. UNC Greensboro	14	12-2	1115	79.6
5. ETSU	14	10-4	1102	78.7
6. Samford	14	10-4	1074	76.7
7. VMI	13	6-7	996	76.6
8. Mercer	12	5-7	900	75.0
9. Chattanooga	14	6-8	1025	73.2
10. Western Carolina	14	3-11	960	68.6

SCORING DEFENSE	G	Pts	Avg/G
1. Wofford	13	830	63.8
2. ETSU	14	904	64.6
3. UNC Greensboro	14	905	64.6
4. Furman	13	854	65.7
5. Mercer	12	814	67.8
6. Samford	14	974	69.6
7. Chattanooga	14	996	71.1
8. VMI	13	989	76.1
9. Western Carolina	14	1100	78.6
10. The Citadel	11	894	81.3

SCORING MARGIN	G	Offense	Defense	Margin
1. Wofford	13	82.2	63.8	+18.4
2. The Citadel	11	99.5	81.3	+18.3
3. Furman	13	81.6	65.7	+15.9
4. UNC Greensboro	14	79.6	64.6	+15.0
5. ETSU	14	78.7	64.6	+14.1
6. Mercer	12	75.0	67.8	+7.2
7. Samford	14	76.7	69.6	+7.1
8. Chattanooga	14	73.2	71.1	+2.1
9. VMI	13	76.6	76.1	+0.5
10. Western Carolina	14	68.6	78.6	-10.0

FREE THROW PCT	G	FTM	FTA	Pct.
1. VMI	13	171	230	.743
2. The Citadel	11	176	240	.733
3. Samford	14	213	293	.727
4. Mercer	12	182	255	.714
5. Wofford	13	145	204	.711
6. UNC Greensboro	14	180	256	.703
7. Chattanooga	14	146	210	.695
8. Furman	13	136	203	.670
9. ETSU	14	171	257	.665
10. Western Carolina	14	159	270	.589

FIELD GOAL PERCENTAGE	G	FGM	FGA	Pct.
1. The Citadel	11	382	769	.497
2. UNC Greensboro	14	411	841	.489
3. Furman	13	393	822	.478
4. Samford	14	380	795	.478
5. Wofford	13	392	828	.473
6. ETSU	14	407	863	.472
7. Mercer	12	314	699	.449
8. Western Carolina	14	338	757	.447
9. Chattanooga	14	375	857	.438
10. VMI	13	348	828	.420

FIELD GOAL PCT DEFENSE	G	FGM	FGA	Pct.
1. Samford	14	337	862	.391
2. ETSU	14	317	789	.402
3. The Citadel	11	324	791	.410
4. Mercer	12	284	692	.410
5. Wofford	13	292	705	.414
6. UNC Greensboro	14	319	764	.418
7. Furman	13	328	781	.420
8. VMI	13	347	795	.436
9. Chattanooga	14	354	807	.439
10. Western Carolina	14	386	809	.477

3-POINT FG PCT	G	3FGM	3FGA	Pct.
1. Wofford	13	140	360	.389
2. Samford	14	101	262	.385
3. The Citadel	11	155	406	.382
4. Chattanooga	14	129	353	.365
5. Furman	13	139	385	.361
6. ETSU	14	117	326	.359
7. UNC Greensboro	14	113	316	.358
8. Western Carolina	14	125	356	.351
9. VMI	13	129	376	.343
10. Mercer	12	90	281	.320

3-POINT FG PCT DEFENSE	G	3FGM	3FGA	Pct.
1. The Citadel	11	106	347	.305
2. Samford	14	101	322	.314
3. Mercer	12	105	330	.318
4. Western Carolina	14	88	276	.319
5. ETSU	14	105	323	.325
6. UNC Greensboro	14	94	288	.326
7. Wofford	13	90	274	.328
8. Chattanooga	14	95	285	.333
-8. Furman	13	99	297	.333
10. VMI	13	103	297	.347

REBOUNDING OFFENSE	G	Rebounds	Avg/G
1. ETSU	14	605	43.2
2. The Citadel	11	463	42.1
3. Furman	13	505	38.8
4. Samford	14	533	38.1
5. Wofford	13	483	37.2
6. VMI	13	478	36.8
7. Mercer	12	441	36.8
8. Chattanooga	14	511	36.5
9. Western Carolina	14	504	36.0
10. UNC Greensboro	14	477	34.1

REBOUNDING DEFENSE	G	Rebounds	Avg/G
1. Wofford	13	376	28.9
2. ETSU	14	407	29.1
3. Western Carolina	14	456	32.6
4. UNC Greensboro	14	476	34.0
5. Furman	13	452	34.8
6. Mercer	12	423	35.2
7. Chattanooga	14	505	36.1
8. Samford	14	506	36.1
9. VMI	13	518	39.8
10. The Citadel	11	455	41.4

2018-19 Southern Conference
CONFERENCE BASKETBALL STATISTICS
Through games of Dec 27, 2018 (All games)

REBOUNDED MARGIN		G	Team	Avg.	Opp.	Avg.	Margin
1.	ETSU	14	605	43.2	407	29.1	+14.1
2.	Wofford	13	483	37.2	376	28.9	+8.2
3.	Furman	13	505	38.8	452	34.8	+4.1
4.	Western Carolina	14	504	36.0	456	32.6	+3.4
5.	Samford	14	533	38.1	506	36.1	+1.9
6.	Mercer	12	441	36.8	423	35.2	+1.5
7.	The Citadel	11	463	42.1	455	41.4	+0.7
8.	Chattanooga	14	511	36.5	505	36.1	+0.4
9.	UNC Greensboro	14	477	34.1	476	34.0	+0.1
10.	VMI	13	478	36.8	518	39.8	-3.1

BLOCKED SHOTS		G	No.	Avg/G
1.	Furman	13	56	4.3
2.	The Citadel	11	46	4.2
3.	Samford	14	51	3.6
4.	ETSU	14	47	3.4
5.	UNC Greensboro	14	45	3.2
6.	Wofford	13	35	2.7
7.	Chattanooga	14	37	2.6
8.	Mercer	12	29	2.4
9.	VMI	13	24	1.8
10.	Western Carolina	14	17	1.2

ASSISTS		G	No.	Avg/G
1.	The Citadel	11	210	19.1
2.	Furman	13	226	17.4
3.	ETSU	14	213	15.2
4.	Wofford	13	197	15.2
5.	VMI	13	180	13.8
6.	UNC Greensboro	14	191	13.6
7.	Chattanooga	14	191	13.6
8.	Mercer	12	161	13.4
9.	Samford	14	185	13.2
10.	Western Carolina	14	172	12.3

STEALS		G	No.	Avg/G
1.	Furman	13	123	9.5
2.	UNC Greensboro	14	118	8.4
3.	The Citadel	11	89	8.1
4.	Wofford	13	97	7.5
5.	ETSU	14	104	7.4
6.	VMI	13	90	6.9
7.	Samford	14	96	6.9
8.	Mercer	12	81	6.8
9.	Western Carolina	14	71	5.1
10.	Chattanooga	14	68	4.9

TURNOVER MARGIN		G	Team	Avg.	Opp.	Avg.	Margin
1.	UNC Greensboro	14	159	11.4	243	17.4	+6.0
2.	Furman	13	159	12.2	202	15.5	+3.3
3.	Wofford	13	146	11.2	182	14.0	+2.8
4.	The Citadel	11	140	12.7	164	14.9	+2.2
5.	VMI	13	155	11.9	174	13.4	+1.5
6.	Mercer	12	166	13.8	183	15.3	+1.4
7.	ETSU	14	218	15.6	219	15.6	+0.1
8.	Chattanooga	14	183	13.1	183	13.1	+0.0
9.	Samford	14	206	14.7	188	13.4	-1.3
10.	Western Carolina	14	267	19.1	157	11.2	-7.9

ASSIST/TURNOVER RATIO		G	Ast.	Avg.	T/O	Avg.	Ratio
1.	The Citadel	11	210	19.1	140	12.7	1.5
2.	Furman	13	226	17.4	159	12.2	1.4
3.	Wofford	13	197	15.2	146	11.2	1.3
4.	UNC Greensboro	14	191	13.6	159	11.4	1.2
5.	VMI	13	180	13.8	155	11.9	1.2
6.	Chattanooga	14	191	13.6	183	13.1	1.0
7.	ETSU	14	213	15.2	218	15.6	1.0
8.	Mercer	12	161	13.4	166	13.8	1.0
9.	Samford	14	185	13.2	206	14.7	0.9
10.	Western Carolina	14	172	12.3	267	19.1	0.6

OFFENSIVE REBOUNDS		G	No.	Avg/G
1.	ETSU	14	201	14.4
2.	Wofford	13	151	11.6
3.	Furman	13	149	11.5
4.	The Citadel	11	125	11.4
5.	Mercer	12	130	10.8
6.	Western Carolina	14	142	10.1
7.	Samford	14	139	9.9
8.	UNC Greensboro	14	139	9.9
9.	VMI	13	126	9.7
10.	Chattanooga	14	129	9.2

DEFENSIVE REBOUNDS		G	No.	Avg/G
1.	The Citadel	11	338	30.7
2.	ETSU	14	404	28.9
3.	Samford	14	394	28.1
4.	Furman	13	356	27.4
5.	Chattanooga	14	382	27.3
6.	VMI	13	352	27.1
7.	Mercer	12	311	25.9
8.	Western Carolina	14	362	25.9
9.	Wofford	13	332	25.5
10.	UNC Greensboro	14	338	24.1

DEFENSIVE REB PCT.		G	D-Reb	Opp. OR	D-Reb%
1.	Wofford	13	332	88	.790
2.	ETSU	14	404	110	.786
3.	Chattanooga	14	382	117	.766
4.	Western Carolina	14	362	118	.754
5.	Furman	13	356	134	.727
6.	VMI	13	352	135	.723
7.	Mercer	12	311	137	.694
8.	UNC Greensboro	14	338	149	.694
9.	The Citadel	11	338	158	.681
10.	Samford	14	394	187	.678

OFFENSIVE REB PCT.		G	O-Reb	Opp. DR	O-Reb%
1.	ETSU	14	201	297	.404
2.	Wofford	13	151	288	.344
3.	Furman	13	149	318	.319
4.	Mercer	12	130	286	.313
5.	Samford	14	139	319	.303
6.	UNC Greensboro	14	139	327	.298
7.	The Citadel	11	125	297	.296
8.	Western Carolina	14	142	338	.296
9.	Chattanooga	14	129	388	.250
10.	VMI	13	126	383	.248

2018-19 Southern Conference
CONFERENCE BASKETBALL STATISTICS
Through games of Dec 27, 2018 (All games)

3-POINT FG MADE	G	No.	Avg/G
1. The Citadel	11	155	14.1
2. Wofford	13	140	10.8
3. Furman	13	139	10.7
4. VMI	13	129	9.9
5. Chattanooga	14	129	9.2
6. Western Carolina	14	125	8.9
7. ETSU	14	117	8.4
8. UNC Greensboro	14	113	8.1
9. Mercer	12	90	7.5
10. Samford	14	101	7.2

2018-19 Southern Conference
CONFERENCE BASKETBALL STATISTICS
Through games of Dec 27, 2018 (All games)

Team	Conference	Pct.	PF	PA	Overall	Pct.	PF	PA	Current unbeaten streak
Furman	1-0	1.000	90.0	88.0	12-1	.923	81.6	65.7	The Citadel -- 7
UNC Greensboro	1-0	1.000	83.0	75.0	12-2	.857	79.6	64.6	UNC Greensboro -- 5
The Citadel	1-0	1.000	79.0	69.0	9-2	.818	99.5	81.3	ETSU -- 2
Wofford	1-0	1.000	79.0	62.0	9-4	.692	82.2	63.8	Chattanooga -- 1
Chattanooga	1-0	1.000	83.0	65.0	6-8	.429	73.2	71.1	Mercer -- 1
ETSU	0-1	.000	62.0	79.0	10-4	.714	78.7	64.6	VMI -- 1
Samford	0-1	.000	75.0	83.0	10-4	.714	76.7	69.6	
VMI	0-1	.000	65.0	83.0	6-7	.462	76.6	76.1	
Mercer	0-1	.000	69.0	79.0	5-7	.417	75.0	67.8	
Western Carolina	0-1	.000	88.0	90.0	3-11	.214	68.6	78.6	

TEAM SUMMARIES	G	PF-PA	Avg score	Margin	FG-FGA	Pct.	3FG-FGA	Pct.	FT-FTA	Pct.	RebF	RebA	Margin
Chattanooga	14	1025-996	73.2-71.1	+2.1	375-857	.438	129-353	.365	146-210	.695	511	505	+0.4
ETSU	14	1102-904	78.7-64.6	+14.1	407-863	.472	117-326	.359	171-257	.665	605	407	+14.1
Furman	13	1061-854	81.6-65.7	+15.9	393-822	.478	139-385	.361	136-203	.670	505	452	+4.1
Mercer	12	900-814	75.0-67.8	+7.2	314-699	.449	90-281	.320	182-255	.714	441	423	+1.5
Samford	14	1074-974	76.7-69.6	+7.1	380-795	.478	101-262	.385	213-293	.727	533	506	+1.9
The Citadel	11	1095-894	99.5-81.3	+18.3	382-769	.497	155-406	.382	176-240	.733	463	455	+0.7
UNC Greensboro	14	1115-905	79.6-64.6	+15.0	411-841	.489	113-316	.358	180-256	.703	477	476	+0.1
VMI	13	996-989	76.6-76.1	+0.5	348-828	.420	129-376	.343	171-230	.743	478	518	-3.1
Western Carolina	14	960-1100	68.6-78.6	-10.0	338-757	.447	125-356	.351	159-270	.589	504	456	+3.4
Wofford	13	1069-830	82.2-63.8	+18.4	392-828	.473	140-360	.389	145-204	.711	483	376	+8.2

ATTENDANCE	Home	Average	Away	Average	Neutral	Average	Total	Average
Chattanooga	6-14053	2342	6-25922	4320	2-0	0	14-39975	2855
ETSU	6-21380	3563	6-34843	5807	2-4011	2006	14-60234	4302
Furman	7-11572	1653	6-26265	4378	0-0	0	13-37837	2911
Mercer	6-13159	2193	6-27892	4649	0-0	0	12-41051	3421
Samford	9-9703	1078	5-29111	5822	0-0	0	14-38814	2772
The Citadel	6-3408	568	5-21897	4379	0-0	0	11-25305	2300
UNC Greensboro	6-13216	2203	7-43966	6281	1-172	172	14-57354	4097
VMI	6-4316	719	7-36742	5249	0-0	0	13-41058	3158
Western Carolina	3-2967	989	9-35374	3930	2-0	0	14-38341	2739
Wofford	8-14175	1772	5-34646	6929	0-0	0	13-48821	3755
Totals	63-107949	1713	62-316658	5107	7-4183	598	132-428790	3248

2018-19 Southern Conference
INDIVIDUAL BASKETBALL STATISTICS
Through games of Dec 27, 2018 (All games)

To be ranked, a player must appear in at least 75.0% of their team's games.

SCORING							REBOUNDING						
	Cl	G	FG	3FG	FT	Pts Avg/G		Cl	G	Off	Def	Total	Avg/G
1. Bubba Parham-VMI	So	13	89	48	61	287 22.1	1. Jeromy Rodriguez-ETSU	Jr	14	55	109	164	11.7
2. Francis Alonso-UNCG	Sr	14	80	43	62	265 18.9	2. Matt Rafferty-FUR	Sr	13	36	84	120	9.2
3. Fletcher Magee-WOF	Sr	13	72	50	37	231 17.8	3. Carlos Dotson-WCU	Jr	14	38	85	123	8.8
-3. Jordan Lyons-FUR	Jr	13	78	51	24	231 17.8	4. Ruben Guerrero-SAM	Sr	14	49	69	118	8.4
5. Lew Stallworth-CIT	Sr	11	74	6	38	192 17.5	5. Cameron Jackson-WOF	Sr	13	42	62	104	8.0
-5. Matt Frierson-CIT	Sr	11	57	56	22	192 17.5	6. Mladen Armus-ETSU	So	14	40	68	108	7.7
7. Matt Rafferty-FUR	Sr	13	88	1	38	215 16.5	7. Robert Allen-SAM	Fr	14	18	87	105	7.5
8. Cameron Jackson-WOF	Sr	13	79	4	31	193 14.8	8. Tyler Creammer-VMI	Jr	13	26	68	94	7.2
9. Josh Sharkey-SAM	Jr	14	61	13	72	207 14.8	9. Zane Najdawi-CIT	Sr	11	24	50	74	6.7
10. Ruben Guerrero-SAM	Sr	14	86	0	31	203 14.5	10. Lew Stallworth-CIT	Sr	11	3	69	72	6.5
-10. Kevin Easley-UTC	Fr	14	77	22	27	203 14.5	11. Clay Mounce-FUR	So	13	22	61	83	6.4
12. Ross Cummings-MER	So	12	52	38	29	171 14.3	-11. Keve Aluma-WOF	So	13	32	51	83	6.4
13. Isaiah Miller-UNCG	So	14	82	5	21	190 13.6	13. Kevin Easley-UTC	Fr	14	22	65	87	6.2
14. Zane Najdawi-CIT	Sr	11	51	5	41	148 13.5	14. Garrett Gilkeson-VMI	Jr	13	23	53	76	5.8
15. Nathan Hoover-WOF	Jr	13	53	36	32	174 13.4	15. Ethan Stair-MER	Jr	12	22	46	68	5.7
16. Kaiden Rice-CIT	So	11	52	33	6	143 13.0	16. Thomas Smallwood-UTC	Sr	14	17	62	79	5.6
17. Carlos Dotson-WCU	Jr	14	71	0	37	179 12.8	17. Jaylen Stowe-MER	Sr	12	15	52	67	5.6
18. Matt Halvorsen-WCU	So	14	53	38	34	178 12.7	18. Fardaws Aimaq-MER	Fr	12	26	37	63	5.3
19. Kameron Gibson-WCU	Fr	14	64	34	14	176 12.6	19. Kaelon Harris-CIT	Jr	10	16	36	52	5.2
20. Brandon Austin-SAM	Jr	14	60	40	10	170 12.1	20. Marc Gosselin-WCU	Sr	14	27	45	72	5.1
-20. Tray Boyd III-ETSU	Jr	14	65	35	5	170 12.1							
22. Clay Mounce-FUR	So	13	61	21	12	155 11.9							
23. Myron Gordon-SAM	Jr	14	50	9	56	165 11.8							
24. Jaylen Stowe-MER	Sr	12	48	4	39	139 11.6							
25. Jerry Johnson Jr.-UTC	Jr	14	56	28	21	161 11.5							
26. Djordje Dimitrijevic-MER	Jr	12	43	12	36	134 11.2							
27. Patrick Good-ETSU	So	13	46	42	11	145 11.2							
28. Jeromy Rodriguez-ETSU	Jr	14	63	0	30	156 11.1							
29. Dovann Toatley-UTC	Fr	11	47	8	20	122 11.1							
30. Kyrin Galloway-UNCG	Jr	14	59	25	10	153 10.9							

FIELD GOAL PCT						ASSISTS			
	Cl	G	FGM	FGA	Pct.		Cl	G	No. Avg/G
1. Matt Rafferty-FUR	Sr	13	88	134	.657	1. Lew Stallworth-CIT	Sr	11	76 6.9
2. Ruben Guerrero-SAM	Sr	14	86	135	.637	2. Josh Sharkey-SAM	Jr	14	87 6.2
3. Carlos Dotson-WCU	Jr	14	71	121	.587	3. Matt Rafferty-FUR	Sr	13	57 4.4
4. Lew Stallworth-CIT	Sr	11	74	127	.583	4. Demetrius Troy-UNCG	Sr	14	56 4.0
5. Cameron Jackson-WOF	Sr	13	79	136	.581	5. Alex Hunter-FUR	So	13	51 3.9
6. Isaiah Miller-UNCG	So	14	82	152	.539	6. Storm Murphy-WOF	So	12	45 3.8
7. Kevin Easley-UTC	Fr	14	77	167	.461	7. Marcus Cohen-MER	So	10	37 3.7
8. Francis Alonso-UNCG	Sr	14	80	174	.460	8. Dovann Toatley-UTC	Fr	11	39 3.5
9. Matt Frierson-CIT	Sr	11	57	124	.460	9. Greg Parham-VMI	So	13	45 3.5
10. Bubba Parham-VMI	So	13	89	214	.416	10. Isaiah Tisdale-ETSU	Jr	13	44 3.4
11. Fletcher Magee-WOF	Sr	13	72	183	.393	11. Bubba Parham-VMI	So	13	41 3.2
12. Jordan Lyons-FUR	Jr	13	78	210	.371	12. Ryan Larson-WOF	Fr	13	37 2.8
						13. Quayson Williams-CIT	Sr	11	31 2.8
						14. Djordje Dimitrijevic-MER	Jr	12	33 2.8
						15. Matt Halvorsen-WCU	So	14	37 2.6

2018-19 Southern Conference
INDIVIDUAL BASKETBALL STATISTICS
Through games of Dec 27, 2018 (All games)

FREE THROW PCT		Cl	G	FTM	FTA	Pct.
1.	Fletcher Magee-WOF	Sr	13	37	40	.925
2.	Djordje Dimitrijevic-MER	Jr	12	36	39	.923
3.	Myron Gordon-SAM	Jr	14	56	62	.903
4.	Francis Alonso-UNCG	Sr	14	62	70	.886
5.	Bubba Parham-VMI	So	13	61	77	.792
6.	Zane Najdawi-CIT	Sr	11	41	53	.774
7.	Josh Sharkey-SAM	Jr	14	72	94	.766
8.	Jaylen Stowe-MER	Sr	12	39	53	.736
9.	Lew Stallworth-CIT	Sr	11	38	56	.679
10.	Matt Rafferty-FUR	Sr	13	38	59	.644
11.	Carlos Dotson-WCU	Jr	14	37	75	.493

STEALS		Cl	G	No.	Avg/G
1.	Josh Sharkey-SAM	Jr	14	40	2.9
2.	Isaiah Miller-UNCG	So	14	35	2.5
3.	Matt Rafferty-FUR	Sr	13	28	2.2
4.	Garrett Gilkeson-VMI	Jr	13	23	1.8
5.	Ethan Stair-MER	Jr	12	19	1.6
6.	Cameron Jackson-WOF	Sr	13	20	1.5
7.	Demetrius Troy-UNCG	Sr	14	21	1.5
8.	Alex Hunter-FUR	So	13	19	1.5
9.	Greg Parham-VMI	So	13	17	1.3
10.	Jordan Lyons-FUR	Jr	13	16	1.2
11.	Jeromy Rodriguez-ETSU	Jr	14	17	1.2
12.	Matt Frierson-CIT	Sr	11	13	1.2
13.	Isaiah Tisdale-ETSU	Jr	13	15	1.2
-13.	Clay Mounce-FUR	So	13	15	1.2
15.	Jerry Johnson Jr.-UTC	Jr	14	16	1.1

3-POINT FG PCT		Cl	G	3FG	FGA	Pct.
1.	Keven Nolan-SAM	So	14	23	46	.500
2.	Matt Frierson-CIT	Sr	11	56	120	.467
3.	Clay Mounce-FUR	So	13	21	46	.457
4.	Nathan Hoover-WOF	Jr	13	36	79	.456
5.	Kyrin Galloway-UNCG	Jr	14	25	55	.455
6.	Connor Kern-CIT	Sr	11	21	47	.447
7.	Brandon Austin-SAM	Jr	14	40	90	.444
8.	Kameron Gibson-WCU	Fr	14	34	77	.442
9.	Storm Murphy-WOF	So	12	18	41	.439
10.	Patrick Good-ETSU	So	13	42	101	.416
11.	Francis Alonso-UNCG	Sr	14	43	104	.413
12.	Kaiden Rice-CIT	So	11	33	80	.413
13.	Bubba Parham-VMI	So	13	48	118	.407
14.	Kevin Easley-UTC	Fr	14	22	56	.393
15.	Tray Boyd III-ETSU	Jr	14	35	91	.385

3-POINT FG MADE		Cl	G	3FG	Avg/G
1.	Matt Frierson-CIT	Sr	11	56	5.1
2.	Jordan Lyons-FUR	Jr	13	51	3.9
3.	Fletcher Magee-WOF	Sr	13	50	3.8
4.	Bubba Parham-VMI	So	13	48	3.7
5.	Patrick Good-ETSU	So	13	42	3.2
6.	Ross Cummings-MER	So	12	38	3.2
7.	Francis Alonso-UNCG	Sr	14	43	3.1
8.	Kaiden Rice-CIT	So	11	33	3.0
9.	Brandon Austin-SAM	Jr	14	40	2.9
10.	Nathan Hoover-WOF	Jr	13	36	2.8
11.	Matt Halvorsen-WCU	So	14	38	2.7
12.	Tray Boyd III-ETSU	Jr	14	35	2.5
13.	Kameron Gibson-WCU	Fr	14	34	2.4
14.	Jerry Johnson Jr.-UTC	Jr	14	28	2.0
15.	Connor Kern-CIT	Sr	11	21	1.9

BLOCKED SHOTS		Cl	G	No.	Avg/G
1.	Zane Najdawi-CIT	Sr	11	23	2.1
2.	Ruben Guerrero-SAM	Sr	14	28	2.0
3.	Matt Rafferty-FUR	Sr	13	21	1.6
4.	Clay Mounce-FUR	So	13	15	1.2
5.	Mladen Armus-ETSU	So	14	14	1.0
-5.	Cameron Jackson-WOF	Sr	13	13	1.0
7.	Robert Allen-SAM	Fr	14	12	0.9
8.	Kyrin Galloway-UNCG	Jr	14	11	0.8
-8.	Jeromy Rodriguez-ETSU	Jr	14	11	0.8
10.	Fardaws Aimaq-MER	Fr	12	9	0.8
-10.	Victor Bafutto-MER	So	12	9	0.8
12.	Thomas Smallwood-UTC	Sr	14	10	0.7
13.	Matt Pegram-WOF	Sr	13	9	0.7
14.	Justin Brown-UTC	Fr	14	8	0.6
-14.	Keigan Kerby-UTC	Fr	14	8	0.6

ASSIST/TURNOVER RATIO		Cl	G	Ast.	T/O	Ratio
1.	Alex Hunter-FUR	So	13	51	15	3.4
2.	Storm Murphy-WOF	So	12	45	16	2.8
-2.	Greg Parham-VMI	So	13	45	16	2.8
4.	Isaiah Tisdale-ETSU	Jr	13	44	16	2.8
5.	Matt Rafferty-FUR	Sr	13	57	25	2.3
6.	Lew Stallworth-CIT	Sr	11	76	35	2.2
7.	Demetrius Troy-UNCG	Sr	14	56	26	2.2
8.	Marcus Cohen-MER	So	10	37	19	1.9
9.	Donovann Toatley-UTC	Fr	11	39	24	1.6
10.	Josh Sharkey-SAM	Jr	14	87	64	1.4
11.	Bubba Parham-VMI	So	13	41	34	1.2

2018-19 Southern Conference
INDIVIDUAL BASKETBALL STATISTICS
Through games of Dec 27, 2018 (All games)

OFFENSIVE REBOUNDS	Cl	G	No.	Avg/G
1. Jeromy Rodriguez-ETSU	Jr	14	55	3.9
2. Ruben Guerrero-SAM	Sr	14	49	3.5
3. Cameron Jackson-WOF	Sr	13	42	3.2
4. Mladen Armus-ETSU	So	14	40	2.9
5. Matt Rafferty-FUR	Sr	13	36	2.8
6. Carlos Dotson-WCU	Jr	14	38	2.7
7. Keve Aluma-WOF	So	13	32	2.5
8. Zane Najdawi-CIT	Sr	11	24	2.2
9. Fardaws Aimaq-MER	Fr	12	26	2.2
10. Tyler Creammer-VMI	Jr	13	26	2.0
11. Marc Gosselin-WCU	Sr	14	27	1.9
12. Chevez Goodwin-WOF	So	13	24	1.8
13. Ethan Stair-MER	Jr	12	22	1.8
14. Garrett Gilkeson-VMI	Jr	13	23	1.8
15. Myles Lewis-VMI	So	13	22	1.7
-15. Clay Mounce-FUR	So	13	22	1.7

DEFENSIVE REBOUNDS	Cl	G	No.	Avg/G
1. Jeromy Rodriguez-ETSU	Jr	14	109	7.8
2. Matt Rafferty-FUR	Sr	13	84	6.5
3. Lew Stallworth-CIT	Sr	11	69	6.3
4. Robert Allen-SAM	Fr	14	87	6.2
5. Carlos Dotson-WCU	Jr	14	85	6.1
6. Tyler Creammer-VMI	Jr	13	68	5.2
7. Ruben Guerrero-SAM	Sr	14	69	4.9
8. Mladen Armus-ETSU	So	14	68	4.9
9. Cameron Jackson-WOF	Sr	13	62	4.8
10. Clay Mounce-FUR	So	13	61	4.7
11. Kevin Easley-UTC	Fr	14	65	4.6
12. Zane Najdawi-CIT	Sr	11	50	4.5
13. Thomas Smallwood-UTC	Sr	14	62	4.4
14. Jaylen Stowe-MER	Sr	12	52	4.3
15. Garrett Gilkeson-VMI	Jr	13	53	4.1

MINUTES PLAYED	Cl	G	No.	Avg/G
1. Josh Sharkey-SAM	Jr	14	478	34.1
2. Alex Hunter-FUR	So	13	437	33.6
3. Matt Rafferty-FUR	Sr	13	435	33.5
4. Bubba Parham-VMI	So	13	431	33.2
5. Jordan Lyons-FUR	Jr	13	429	33.0
6. Garrett Gilkeson-VMI	Jr	13	420	32.3
7. Matt Halvorsen-WCU	So	14	450	32.1
8. Robert Allen-SAM	Fr	14	440	31.4
9. Ethan Stair-MER	Jr	12	368	30.7
10. Matt Frierson-CIT	Sr	11	336	30.5

2018-19 Southern Conference
Conference Team Highs
Through games of Dec 27, 2018 (All games)

TEAM HIGHS (highest totals made by)

Points	148	The Citadel vs Mid-Atl. Christian (11/12/18)
	137	The Citadel vs Johnson (11/14/18)
	127	The Citadel vs Johnson & Wales (12/05/18)
	112	The Citadel vs High Point (11/27/18)
	112	Wofford vs Kentucky Christian (12/06/18)
Margin	78 (111-33)	UNC Greensboro vs Greensboro College (11/27/18)
	77 (137-60)	The Citadel vs Johnson (11/14/18)
	73 (148-75)	The Citadel vs Mid-Atl. Christian (11/12/18)
	65 (109-44)	ETSU vs Hiwassee (11/08/18)
	64 (98-34)	VMI vs Goucher (11/11/18)
Field goals made	57	The Citadel vs Mid-Atl. Christian (11/12/18)
	47	The Citadel vs Johnson (11/14/18)
	46	ETSU vs Hiwassee (11/08/18)
	46	The Citadel vs Johnson & Wales (12/05/18)
	45	Wofford vs Kentucky Christian (12/06/18)
Field goal attempts	98	The Citadel vs Mid-Atl. Christian (11/12/18)
	88	The Citadel vs Johnson & Wales (12/05/18)
	85	The Citadel vs Johnson (11/14/18)
	81	Samford vs Belmont (11/29/18)
	81	Wofford vs Kentucky Christian (12/06/18)
Field goal percentage	.623 (38-61)	Samford vs North Alabama (11/06/18)
	.623 (38-61)	The Citadel vs High Point (11/27/18)
	.613 (46-75)	ETSU vs Hiwassee (11/08/18)
	.593 (32-54)	ETSU vs North Dakota State (11/24/18)
	.582 (57-98)	The Citadel vs Mid-Atl. Christian (11/12/18)
3-Pt FG made	23	The Citadel vs Mid-Atl. Christian (11/12/18)
	23	The Citadel vs High Point (11/27/18)
	21	Furman vs North Greenville (11/15/18)
	19	UNC Greensboro at LSU (11/09/18)
	19	VMI at Kentucky (11/18/18)
3-Pt FG attempts	51	The Citadel vs Mid-Atl. Christian (11/12/18)
	49	Furman vs North Greenville (11/15/18)
	48	The Citadel vs Johnson (11/14/18)
	46	Furman vs UNCW (12/15/18)
	45	The Citadel vs Johnson & Wales (12/05/18)
3-Pt percentage	.591 (13-22)	Wofford at Mississippi State (12/19/18)
	.576 (19-33)	UNC Greensboro at LSU (11/09/18)
	.575 (23-40)	The Citadel vs High Point (11/27/18)
	.556 (10-18)	Samford vs Jacksonville State (11/09/18)
	.542 (13-24)	Wofford vs UNC Asheville (12/15/18)
Free throws made	32	ETSU vs Reinhardt (12/03/18)
	29	Western Carolina vs Hiwassee (11/17/18)
	27	Mercer vs Piedmont (11/09/18)
	27	UNC Greensboro at Samford (12/22/18)
	26	Samford vs Jacksonville State (11/09/18)
Free throw attempts	26	Wofford vs Coastal Carolina (12/09/18)
	40	Mercer vs Piedmont (11/09/18)
	39	ETSU vs Reinhardt (12/03/18)
	38	Western Carolina vs Hiwassee (11/17/18)
	36	UNC Greensboro at Samford (12/22/18)
Free throw percentage	35	Samford vs Jacksonville State (11/09/18)
	1.000 (11-11)	VMI at Presbyterian (12/12/18)
	1.000 (5-5)	VMI at Kentucky (11/18/18)
	1.000 (3-3)	ETSU at Creighton (11/11/18)
	.909 (10-11)	Wofford vs North Carolina (11/06/18)

	.889	(16-18)	Wofford vs Mars Hill (11/23/18)
Rebounds	64		ETSU vs Reinhardt (12/03/18)
	63		The Citadel vs Mid-Atl. Christian (11/12/18)
	62		The Citadel vs Johnson (11/14/18)
	56		ETSU vs Hiwassee (11/08/18)
	56		Western Carolina vs Hiwassee (11/17/18)
Assists	37		The Citadel vs Mid-Atl. Christian (11/12/18)
	28		The Citadel vs Johnson (11/14/18)
	27		The Citadel vs High Point (11/27/18)
	27		UNC Greensboro vs Greensboro College (11/27/18)
	27		The Citadel vs Johnson & Wales (12/05/18)
	27		Wofford vs Kentucky Christian (12/06/18)
Steals	23		UNC Greensboro vs Greensboro College (11/27/18)
	20		Wofford vs Mars Hill (11/23/18)
	18		VMI vs Goucher (11/11/18)
	16		The Citadel vs Johnson (11/14/18)
	15		UNC Greensboro vs Johnson & Wales (11/16/18)
Blocked shots	14		The Citadel vs Johnson (11/14/18)
	9		UNC Greensboro at North Carolina A&T (11/06/18)
	9		Mercer vs Piedmont (11/09/18)
	8		The Citadel vs High Point (11/27/18)
	8		Furman vs Western Carolina (12/01/18)
Turnovers	35		Western Carolina vs Jacksonville State (11/20/18)
	33		Western Carolina at NC State (12/05/18)
	26		Western Carolina at Iowa (12/18/18)
	23		Mercer at NC State (11/24/18)
	22		Western Carolina at SMU (11/14/18)
	22		ETSU vs Reinhardt (12/03/18)
	22		Chattanooga at Ole Miss (12/16/18)
Fouls	29		Western Carolina at Wake Forest (11/27/18)
	28		Samford vs Jacksonville State (11/09/18)
	28		Mercer at NC State (11/24/18)
	27		Western Carolina vs Hiwassee (11/17/18)
	26		UNC Greensboro at LSU (11/09/18)
	26		VMI at Kentucky (11/18/18)
	26		ETSU vs Wyoming (12/21/18)

2018-19 Southern Conference
Conference Individual Highs
Through games of Dec 27, 2018 (All games)

INDIVIDUAL PLAYER GAME HIGHS

Points	54	Jordan Lyons (Furman) vs North Greenville (11/15/18)
	35	Bubba Parham (VMI) at Kentucky (11/18/18)
	34	Kameron Gibson (Western Carolina) at SMU (11/14/18)
	33	Bubba Parham (VMI) vs Kentucky Christian (11/20/18)
	32	Kyrin Galloway (UNC Greensboro) at LSU (11/09/18)
Field goals made	15	Jordan Lyons (Furman) vs North Greenville (11/15/18)
	12	Kyrin Galloway (UNC Greensboro) at LSU (11/09/18)
	12	Kameron Gibson (Western Carolina) at SMU (11/14/18)
	12	Carlos Dotson (Western Carolina) at Furman (12/01/18)
	11	Clay Mounce (Furman) vs Gardner-Webb (11/13/18)
	11	Bubba Parham (VMI) at Kentucky (11/18/18)
Field goal attempts	35	Jordan Lyons (Furman) vs North Greenville (11/15/18)
	26	Jordan Lyons (Furman) vs Western Carolina (12/01/18)
	24	Bubba Parham (VMI) at Stetson (11/23/18)
	23	Fletcher Magee (Wofford) vs North Carolina (11/06/18)
	21	Bubba Parham (VMI) vs Kentucky Christian (11/20/18)
Field goal percentage	.889 (8-9)	Daivien Williamson (ETSU) at Illinois (12/15/18)
	.857 (12-14)	Kyrin Galloway (UNC Greensboro) at LSU (11/09/18)
	.833 (10-12)	Zane Najdawi (The Citadel) vs Johnson & Wales (12/05/18)
	.818 (9-11)	Matt Rafferty (Furman) vs Bob Jones (11/06/18)
	.818 (9-11)	Cameron Jackson (Wofford) vs Coppin State (11/21/18)
	.818 (9-11)	Matt Rafferty (Furman) at Elon (12/04/18)
3-Pt FG made	15	Jordan Lyons (Furman) vs North Greenville (11/15/18)
	10	Matt Frierson (The Citadel) vs Johnson (11/14/18)
	10	Bubba Parham (VMI) at Kentucky (11/18/18)
	9	Nathan Hoover (Wofford) at South Carolina (11/26/18)
	8	Kyrin Galloway (UNC Greensboro) at LSU (11/09/18)
	8	Kameron Gibson (Western Carolina) at SMU (11/14/18)
	8	Kaiden Rice (The Citadel) vs High Point (11/27/18)
	8	Ross Cummings (Mercer) vs Brewton-Parker (11/27/18)
	8	Fletcher Magee (Wofford) vs Kentucky Christian (12/06/18)
3-Pt FG attempts	34	Jordan Lyons (Furman) vs North Greenville (11/15/18)
	17	Jordan Lyons (Furman) vs Western Carolina (12/01/18)
	16	Fletcher Magee (Wofford) vs North Carolina (11/06/18)
	16	Matt Frierson (The Citadel) vs Johnson (11/14/18)
	16	Bubba Parham (VMI) at Kentucky (11/18/18)
3-Pt percentage	1.000 (5-5)	Josh Sharkey (Samford) vs Houston Baptist (12/17/18)
	.833 (5-6)	Kevin Easley (Chattanooga) at Michigan (11/23/18)
	.833 (5-6)	Connor Kern (The Citadel) vs High Point (11/27/18)
	.800 (8-10)	Kyrin Galloway (UNC Greensboro) at LSU (11/09/18)
	.750 (9-12)	Nathan Hoover (Wofford) at South Carolina (11/26/18)
	.750 (6-8)	Tray Boyd III (ETSU) vs Norfolk State (12/22/18)
Free throws made	17	Francis Alonso (UNC Greensboro) at Samford (12/22/18)
	12	Bubba Parham (VMI) vs American (11/27/18)
	11	Djordje Dimitrijevic (Mercer) at NC State (11/24/18)
	11	Eric Hamilton (UNC Greensboro) vs Coppin State (12/12/18)
	10	Josh Sharkey (Samford) vs Jacksonville State (11/09/18)
	10	Zane Najdawi (The Citadel) vs Johnson (11/14/18)
	10	Bubba Parham (VMI) vs Kentucky Christian (11/20/18)
	10	Nathan Hoover (Wofford) vs Coastal Carolina (12/09/18)
	10	Myron Gordon (Samford) vs UNC Greensboro (12/22/18)
	Free throw attempts	21
15		Eric Hamilton (UNC Greensboro) vs Coppin State (12/12/18)
14		Bubba Parham (VMI) vs American (11/27/18)
13		Carlos Dotson (Western Carolina) at NC State (12/05/18)

	12	Jordan Lyons (Furman) vs North Greenville (11/15/18)
Free throw percentage	1.000 (11-11)	Djordje Dimitrijevic (Mercer) at NC State (11/24/18)
	1.000 (10-10)	Zane Najdawi (The Citadel) vs Johnson (11/14/18)
	1.000 (10-10)	Nathan Hoover (Wofford) vs Coastal Carolina (12/09/18)
	1.000 (9-9)	Matt Frierson (The Citadel) at Campbell (12/18/18)
	1.000 (8-8)	Donovann Toatley (Chattanooga) at Charlotte (11/06/18)
	1.000 (8-8)	Francis Alonso (UNC Greensboro) vs Johnson & Wales (11/16/18)
	1.000 (8-8)	Matt Halvorsen (Western Carolina) vs Hiwassee (11/17/18)
	1.000 (8-8)	Daivien Williamson (ETSU) vs Reinhardt (12/03/18)
Rebounds	18	Thomas Smallwood (Chattanooga) vs Cumberland (11/13/18)
	17	Matt Rafferty (Furman) at Villanova (11/17/18)
	17	Jeromy Rodriguez (ETSU) at Georgia Southern (11/27/18)
	16	Ruben Guerrero (Samford) vs Miles (11/14/18)
	16	Carlos Dotson (Western Carolina) at Wake Forest (11/27/18)
	16	Jeromy Rodriguez (ETSU) vs UT Martin (12/08/18)
Assists	13	Lew Stallworth (The Citadel) vs Johnson (11/14/18)
	12	Lew Stallworth (The Citadel) vs High Point (11/27/18)
	10	Greg Parham (VMI) vs Washington College (11/06/18)
	10	Josh Sharkey (Samford) vs Jacksonville State (11/09/18)
	10	Quayson Williams (The Citadel) vs Mid-Atl. Christian (11/12/18)
	10	Josh Sharkey (Samford) vs Kennesaw State (11/12/18)
	10	Alex Hunter (Furman) vs Western Carolina (12/01/18)
	10	Lew Stallworth (The Citadel) vs Johnson & Wales (12/05/18)
	10	Donovann Toatley (Chattanooga) at Ole Miss (12/16/18)
Steals	8	Josh Sharkey (Samford) vs Jacksonville State (11/09/18)
	7	Josh Sharkey (Samford) at Purdue Fort Wayne (11/23/18)
	6	Ta'Vonne Bond (VMI) vs Goucher (11/11/18)
	6	Tray Hollowell (Wofford) vs Mars Hill (11/23/18)
	6	Josh Sharkey (Samford) vs UNC Greensboro (12/22/18)
Blocked shots	7	James Dickey (UNC Greensboro) at North Carolina A&T (11/06/18)
	6	Zane Najdawi (The Citadel) vs Johnson (11/14/18)
	5	Octavion Corley (ETSU) vs Hiwassee (11/08/18)
	4	Ruben Guerrero (Samford) vs North Alabama (11/06/18)
	4	Victor Bafutto (Mercer) vs Piedmont (11/09/18)
	4	Kyryn Galloway (UNC Greensboro) at LSU (11/09/18)
	4	Matt Rafferty (Furman) at Villanova (11/17/18)
	4	Ruben Guerrero (Samford) vs Belmont (11/29/18)
	4	Matt Rafferty (Furman) vs Western Carolina (12/01/18)
	4	Ruben Guerrero (Samford) vs Houston Baptist (12/17/18)
Turnovers	9	Carlos Dotson (Western Carolina) vs Jacksonville State (11/20/18)
	7	Josh Sharkey (Samford) vs North Alabama (11/06/18)
	7	Matt Halvorsen (Western Carolina) at SMU (11/14/18)
	7	Lew Stallworth (The Citadel) at Texas (11/16/18)
	7	James Harrison (ETSU) vs Reinhardt (12/03/18)
	7	Marc Gosselin (Western Carolina) at NC State (12/05/18)
	7	Matt Halvorsen (Western Carolina) at NC State (12/05/18)
	7	Francis Alonso (UNC Greensboro) at Elon (12/07/18)
	7	Josh Sharkey (Samford) at Alabama A&M (12/09/18)
	7	Josh Sharkey (Samford) at Tennessee (12/19/18)

2018-19 Southern Conference
CONFERENCE BASKETBALL STATISTICS
Through games of Dec 27, 2018 (Conference games only)

SCORING OFFENSE	G	W-L	Pts	Avg/G
1. Furman	1	1-0	90	90.0
2. Western Carolina	1	0-1	88	88.0
3. UNC Greensboro	1	1-0	83	83.0
-3. Chattanooga	1	1-0	83	83.0
5. Wofford	1	1-0	79	79.0
-5. The Citadel	1	1-0	79	79.0
7. Samford	1	0-1	75	75.0
8. Mercer	1	0-1	69	69.0
9. VMI	1	0-1	65	65.0
10. ETSU	1	0-1	62	62.0

SCORING DEFENSE	G	Pts	Avg/G
1. Wofford	1	62	62.0
2. Chattanooga	1	65	65.0
3. The Citadel	1	69	69.0
4. UNC Greensboro	1	75	75.0
5. Mercer	1	79	79.0
-5. ETSU	1	79	79.0
7. Samford	1	83	83.0
-7. VMI	1	83	83.0
9. Furman	1	88	88.0
10. Western Carolina	1	90	90.0

SCORING MARGIN	G	Offense	Defense	Margin
1. Chattanooga	1	83.0	65.0	+18.0
2. Wofford	1	79.0	62.0	+17.0
3. The Citadel	1	79.0	69.0	+10.0
4. UNC Greensboro	1	83.0	75.0	+8.0
5. Furman	1	90.0	88.0	+2.0
6. Western Carolina	1	88.0	90.0	-2.0
7. Samford	1	75.0	83.0	-8.0
8. Mercer	1	69.0	79.0	-10.0
9. ETSU	1	62.0	79.0	-17.0
10. VMI	1	65.0	83.0	-18.0

FREE THROW PCT	G	FTM	FTA	Pct.
1. VMI	1	11	13	.846
2. Chattanooga	1	12	15	.800
3. Wofford	1	18	23	.783
4. UNC Greensboro	1	27	36	.750
-4. Samford	1	24	32	.750
6. Mercer	1	12	17	.706
7. The Citadel	1	15	22	.682
8. Furman	1	15	24	.625
9. Western Carolina	1	12	23	.522
10. ETSU	1	11	22	.500

FIELD GOAL PERCENTAGE	G	FGM	FGA	Pct.
1. Wofford	1	27	53	.509
2. Samford	1	23	48	.479
3. Furman	1	34	73	.466
4. UNC Greensboro	1	25	54	.463
5. Chattanooga	1	29	64	.453
6. The Citadel	1	26	61	.426
7. Western Carolina	1	33	80	.413
8. VMI	1	24	61	.393
9. ETSU	1	21	55	.382
10. Mercer	1	25	69	.362

FIELD GOAL PCT DEFENSE	G	FGM	FGA	Pct.
1. The Citadel	1	25	69	.362
2. Wofford	1	21	55	.382
3. Chattanooga	1	24	61	.393
4. Furman	1	33	80	.413
5. Mercer	1	26	61	.426
6. VMI	1	29	64	.453
7. Samford	1	25	54	.463
8. Western Carolina	1	34	73	.466
9. UNC Greensboro	1	23	48	.479
10. ETSU	1	27	53	.509

3-POINT FG PCT	G	3FGM	3FGA	Pct.
1. ETSU	1	9	20	.450
2. Chattanooga	1	13	34	.382
3. The Citadel	1	12	33	.364
4. Samford	1	5	14	.357
5. UNC Greensboro	1	6	18	.333
6. Wofford	1	7	22	.318
7. Western Carolina	1	10	37	.270
8. VMI	1	6	23	.261
9. Furman	1	7	28	.250
10. Mercer	1	7	35	.200

3-POINT FG PCT DEFENSE	G	3FGM	3FGA	Pct.
1. The Citadel	1	7	35	.200
2. Western Carolina	1	7	28	.250
3. Chattanooga	1	6	23	.261
4. Furman	1	10	37	.270
5. ETSU	1	7	22	.318
6. Samford	1	6	18	.333
7. UNC Greensboro	1	5	14	.357
8. Mercer	1	12	33	.364
9. VMI	1	13	34	.382
10. Wofford	1	9	20	.450

REBOUNDING OFFENSE	G	Rebounds	Avg/G
1. Furman	1	53	53.0
2. Western Carolina	1	45	45.0
3. The Citadel	1	42	42.0
4. Mercer	1	41	41.0
5. VMI	1	39	39.0
6. Chattanooga	1	38	38.0
7. Wofford	1	36	36.0
8. UNC Greensboro	1	34	34.0
9. Samford	1	33	33.0
10. ETSU	1	23	23.0

REBOUNDING DEFENSE	G	Rebounds	Avg/G
1. Wofford	1	23	23.0
2. UNC Greensboro	1	33	33.0
3. Samford	1	34	34.0
4. ETSU	1	36	36.0
5. VMI	1	38	38.0
6. Chattanooga	1	39	39.0
7. The Citadel	1	41	41.0
8. Mercer	1	42	42.0
9. Furman	1	45	45.0
10. Western Carolina	1	53	53.0

2018-19 Southern Conference
CONFERENCE BASKETBALL STATISTICS
Through games of Dec 27, 2018 (Conference games only)

REBOUNDING MARGIN	G	Team	Avg.	Opp.	Avg.	Margin
1. Wofford	1	36	36.0	23	23.0	+13.0
2. Furman	1	53	53.0	45	45.0	+8.0
3. VMI	1	39	39.0	38	38.0	+1.0
-3. The Citadel	1	42	42.0	41	41.0	+1.0
-3. UNC Greensboro	1	34	34.0	33	33.0	+1.0
6. Mercer	1	41	41.0	42	42.0	-1.0
-6. Samford	1	33	33.0	34	34.0	-1.0
-6. Chattanooga	1	38	38.0	39	39.0	-1.0
9. Western Carolina	1	45	45.0	53	53.0	-8.0
10. ETSU	1	23	23.0	36	36.0	-13.0

BLOCKED SHOTS	G	No.	Avg/G
1. Furman	1	8	8.0
2. Chattanooga	1	6	6.0
3. Samford	1	5	5.0
4. Wofford	1	4	4.0
5. The Citadel	1	3	3.0
-5. Western Carolina	1	3	3.0
-5. ETSU	1	3	3.0
8. Mercer	1	1	1.0
-8. UNC Greensboro	1	1	1.0
10. VMI	1	0	0.0

ASSISTS	G	No.	Avg/G
1. Chattanooga	1	20	20.0
2. Wofford	1	16	16.0
3. Furman	1	15	15.0
4. The Citadel	1	14	14.0
-4. Samford	1	14	14.0
-4. Western Carolina	1	14	14.0
7. ETSU	1	11	11.0
-7. Mercer	1	11	11.0
-7. UNC Greensboro	1	11	11.0
10. VMI	1	10	10.0

STEALS	G	No.	Avg/G
1. The Citadel	1	10	10.0
2. Samford	1	9	9.0
-2. Western Carolina	1	9	9.0
4. UNC Greensboro	1	7	7.0
-4. Wofford	1	7	7.0
6. ETSU	1	6	6.0
-6. Furman	1	6	6.0
-6. Mercer	1	6	6.0
9. VMI	1	3	3.0
-9. Chattanooga	1	3	3.0

TURNOVER MARGIN	G	Team	Avg.	Opp.	Avg.	Margin
1. Western Carolina	1	8	8.0	15	15.0	+7.0
2. ETSU	1	9	9.0	15	15.0	+6.0
3. Chattanooga	1	8	8.0	12	12.0	+4.0
4. UNC Greensboro	1	12	12.0	13	13.0	+1.0
5. Mercer	1	12	12.0	12	12.0	+0.0
-5. The Citadel	1	12	12.0	12	12.0	+0.0
7. Samford	1	13	13.0	12	12.0	-1.0
8. VMI	1	12	12.0	8	8.0	-4.0
9. Wofford	1	15	15.0	9	9.0	-6.0
10. Furman	1	15	15.0	8	8.0	-7.0

ASSIST/TURNOVER RATIO	G	Ast.	Avg.	T/O	Avg.	Ratio
1. Chattanooga	1	20	20.0	8	8.0	2.5
2. Western Carolina	1	14	14.0	8	8.0	1.8
3. ETSU	1	11	11.0	9	9.0	1.2
4. The Citadel	1	14	14.0	12	12.0	1.2
5. Samford	1	14	14.0	13	13.0	1.1
6. Wofford	1	16	16.0	15	15.0	1.1
7. Furman	1	15	15.0	15	15.0	1.0
8. UNC Greensboro	1	11	11.0	12	12.0	0.9
-8. Mercer	1	11	11.0	12	12.0	0.9
10. VMI	1	10	10.0	12	12.0	0.8

OFFENSIVE REBOUNDS	G	No.	Avg/G
1. Western Carolina	1	16	16.0
-1. Mercer	1	16	16.0
3. Furman	1	15	15.0
4. The Citadel	1	12	12.0
5. UNC Greensboro	1	11	11.0
6. Wofford	1	10	10.0
7. Samford	1	8	8.0
-7. ETSU	1	8	8.0
-7. VMI	1	8	8.0
10. Chattanooga	1	7	7.0

DEFENSIVE REBOUNDS	G	No.	Avg/G
1. Furman	1	38	38.0
2. VMI	1	31	31.0
-2. Chattanooga	1	31	31.0
4. The Citadel	1	30	30.0
5. Western Carolina	1	29	29.0
6. Wofford	1	26	26.0
7. Mercer	1	25	25.0
-7. Samford	1	25	25.0
9. UNC Greensboro	1	23	23.0
10. ETSU	1	15	15.0

DEFENSIVE REB PCT.	G	D-Reb	Opp. OR	D-Reb%
1. VMI	1	31	7	.816
2. Chattanooga	1	31	8	.795
3. Wofford	1	26	8	.765
4. UNC Greensboro	1	23	8	.742
5. Furman	1	38	16	.704
6. Samford	1	25	11	.694
7. Mercer	1	25	12	.676
8. Western Carolina	1	29	15	.659
9. The Citadel	1	30	16	.652
10. ETSU	1	15	10	.600

OFFENSIVE REB PCT.	G	O-Reb	Opp. DR	O-Reb%
1. Wofford	1	10	15	.400
2. Mercer	1	16	30	.348
3. Furman	1	15	29	.341
4. The Citadel	1	12	25	.324
5. UNC Greensboro	1	11	25	.306
6. Western Carolina	1	16	38	.296
7. Samford	1	8	23	.258
8. ETSU	1	8	26	.235
9. VMI	1	8	31	.205
10. Chattanooga	1	7	31	.184

2018-19 Southern Conference
CONFERENCE BASKETBALL STATISTICS
Through games of Dec 27, 2018 (Conference games only)

3-POINT FG MADE	G	No.	Avg/G
1. Chattanooga	1	13	13.0
2. The Citadel	1	12	12.0
3. Western Carolina	1	10	10.0
4. ETSU	1	9	9.0
5. Mercer	1	7	7.0
-5. Wofford	1	7	7.0
-5. Furman	1	7	7.0
8. VMI	1	6	6.0
-8. UNC Greensboro	1	6	6.0
10. Samford	1	5	5.0

2018-19 Southern Conference
CONFERENCE BASKETBALL STATISTICS
Through games of Dec 27, 2018 (Conference games only)

Team	Conference	Pct.	PF	PA	Overall	Pct.	PF	PA	Current unbeaten streak
Furman	1-0	1.000	90.0	88.0	1-0	1.000	90.0	88.0	Wofford -- 1
Chattanooga	1-0	1.000	83.0	65.0	1-0	1.000	83.0	65.0	The Citadel -- 1
UNC Greensboro	1-0	1.000	83.0	75.0	1-0	1.000	83.0	75.0	UNC Greensboro -- 1
The Citadel	1-0	1.000	79.0	69.0	1-0	1.000	79.0	69.0	Chattanooga -- 1
Wofford	1-0	1.000	79.0	62.0	1-0	1.000	79.0	62.0	Furman -- 1
Western Carolina	0-1	.000	88.0	90.0	0-1	.000	88.0	90.0	
Samford	0-1	.000	75.0	83.0	0-1	.000	75.0	83.0	
Mercer	0-1	.000	69.0	79.0	0-1	.000	69.0	79.0	
VMI	0-1	.000	65.0	83.0	0-1	.000	65.0	83.0	
ETSU	0-1	.000	62.0	79.0	0-1	.000	62.0	79.0	

TEAM SUMMARIES	G	PF-PA	Avg score	Margin	FG-FGA	Pct.	3FG-FGA	Pct.	FT-FTA	Pct.	RebF	RebA	Margin
Chattanooga	1	83-65	83.0-65.0	+18.0	29-64	.453	13-34	.382	12-15	.800	38	39	-1.0
ETSU	1	62-79	62.0-79.0	-17.0	21-55	.382	9-20	.450	11-22	.500	23	36	-13.0
Furman	1	90-88	90.0-88.0	+2.0	34-73	.466	7-28	.250	15-24	.625	53	45	+8.0
Mercer	1	69-79	69.0-79.0	-10.0	25-69	.362	7-35	.200	12-17	.706	41	42	-1.0
Samford	1	75-83	75.0-83.0	-8.0	23-48	.479	5-14	.357	24-32	.750	33	34	-1.0
The Citadel	1	79-69	79.0-69.0	+10.0	26-61	.426	12-33	.364	15-22	.682	42	41	+1.0
UNC Greensboro	1	83-75	83.0-75.0	+8.0	25-54	.463	6-18	.333	27-36	.750	34	33	+1.0
VMI	1	65-83	65.0-83.0	-18.0	24-61	.393	6-23	.261	11-13	.846	39	38	+1.0
Western Carolina	1	88-90	88.0-90.0	-2.0	33-80	.413	10-37	.270	12-23	.522	45	53	-8.0
Wofford	1	79-62	79.0-62.0	+17.0	27-53	.509	7-22	.318	18-23	.783	36	23	+13.0

ATTENDANCE	Home	Average	Away	Average	Neutral	Average	Total	Average
Chattanooga	1-2301	2301	0-0	0	0-0	0	1-2301	2301
ETSU	0-0	0	1-2014	2014	0-0	0	1-2014	2014
Furman	1-2131	2131	0-0	0	0-0	0	1-2131	2131
Mercer	0-0	0	1-765	765	0-0	0	1-765	765
Samford	1-974	974	0-0	0	0-0	0	1-974	974
The Citadel	1-765	765	0-0	0	0-0	0	1-765	765
UNC Greensboro	0-0	0	1-974	974	0-0	0	1-974	974
VMI	0-0	0	1-2301	2301	0-0	0	1-2301	2301
Western Carolina	0-0	0	1-2131	2131	0-0	0	1-2131	2131
Wofford	1-2014	2014	0-0	0	0-0	0	1-2014	2014
Totals	5-8185	1637	5-8185	1637	0-0	0	10-16370	1637

2018-19 Southern Conference
INDIVIDUAL BASKETBALL STATISTICS
Through games of Dec 27, 2018 (Conference games only)

To be ranked, a player must appear in at least 75.0% of their team's games.

SCORING							REBOUNDING							
	Cl	G	FG	3FG	FT	Pts	Avg/G		Cl	G	Off	Def	Total	Avg/G
1. Francis Alonso-UNCG	Sr	1	5	3	17	30	30.0	1. Matt Rafferty-FUR	Sr	1	2	13	15	15.0
2. Jordan Lyons-FUR	Jr	1	10	6	3	29	29.0	2. Ethan Stair-MER	Jr	1	6	8	14	14.0
3. Carlos Dotson-WCU	Jr	1	12	0	3	27	27.0	-2. Carlos Dotson-WCU	Jr	1	3	11	14	14.0
4. Kevin Easley-UTC	Fr	1	10	2	4	26	26.0	4. Marc Gosselin-WCU	Sr	1	6	7	13	13.0
5. Fletcher Magee-WOF	Sr	1	7	5	5	24	24.0	-4. Clay Mounce-FUR	So	1	6	7	13	13.0
6. Ross Cummings-MER	So	1	7	6	2	22	22.0	6. Keve Aluma-WOF	So	1	2	8	10	10.0
7. Matt Rafferty-FUR	Sr	1	9	0	3	21	21.0	-6. Lew Stallworth-CIT	Sr	1	0	10	10	10.0
8. Isaiah Miller-UNCG	So	1	8	0	4	20	20.0	-6. Ruben Guerrero-SAM	Sr	1	2	8	10	10.0
9. Zane Najdawi-CIT	Sr	1	6	3	3	18	18.0	9. Kaelon Harris-CIT	Jr	1	2	6	8	8.0
-9. David Jean-Baptiste-UTC	So	1	7	3	1	18	18.0	-9. Kevin Easley-UTC	Fr	1	1	7	8	8.0
-9. Isaiah Tisdale-ETSU	Jr	1	6	2	4	18	18.0	-9. Cameron Jackson-WOF	Sr	1	5	3	8	8.0
12. Kameron Gibson-WCU	Fr	1	6	4	1	17	17.0	-9. Garrett Gilkeson-VMI	Jr	1	3	5	8	8.0
-12. Patrick Good-ETSU	So	1	5	4	3	17	17.0	13. Zane Najdawi-CIT	Sr	1	3	4	7	7.0
-12. Clay Mounce-FUR	So	1	7	0	3	17	17.0	-13. Myles Lewis-VMI	So	1	3	4	7	7.0
-12. Jerry Johnson Jr. -UTC	Jr	1	5	4	3	17	17.0	-13. Josh Sharkey-SAM	Jr	1	1	6	7	7.0
16. Myron Gordon-SAM	Jr	1	3	0	10	16	16.0	-13. Jeromy Rodriguez-ETSU	Jr	1	4	3	7	7.0
-16. Marc Gosselin-WCU	Sr	1	6	1	3	16	16.0	-13. Onno Steger-WCU	Jr	1	4	3	7	7.0
-16. Lew Stallworth-CIT	Sr	1	7	1	1	16	16.0	18. Brandon Austin-SAM	Jr	1	2	4	6	6.0
19. Jaylen Stowe-MER	Sr	1	5	0	5	15	15.0	-18. Noah Gurley-FUR	Fr	1	3	3	6	6.0
-19. Bo Hodges-ETSU	So	1	6	2	1	15	15.0	-18. Matt Pegram-WOF	Sr	1	1	5	6	6.0
21. Matt Frierson-CIT	Sr	1	4	4	2	14	14.0	-18. A.J. Caldwell-UTC	So	1	1	5	6	6.0
-21. Kaleb Hunter-UNCG	Fr	1	5	1	3	14	14.0	-18. David Jean-Baptiste-UTC	So	1	2	4	6	6.0
-21. Ruben Guerrero-SAM	Sr	1	6	0	2	14	14.0	-18. Tre Clark-FUR	So	1	1	5	6	6.0
-21. Onno Steger-WCU	Jr	1	4	3	3	14	14.0	-18. Eric Hamilton-UNCG	Jr	1	3	3	6	6.0
25. Connor Kern-CIT	Sr	1	3	2	5	13	13.0							
-25. Bubba Parham-VMI	So	1	5	1	2	13	13.0							
27. Garrett Gilkeson-VMI	Jr	1	3	1	5	12	12.0							
-27. Brandon Austin-SAM	Jr	1	4	3	1	12	12.0							
-27. Myles Lewis-VMI	So	1	6	0	0	12	12.0							
-27. Cameron Jackson-WOF	Sr	1	3	0	6	12	12.0							

FIELD GOAL PCT						ASSISTS				
	Cl	G	FGM	FGA	Pct.		Cl	G	No.	Avg/G
1. Isaiah Tisdale-ETSU	Jr	1	6	7	.857	1. Alex Hunter-FUR	So	1	10	10.0
2. Isaiah Miller-UNCG	So	1	8	10	.800	2. Josh Sharkey-SAM	Jr	1	9	9.0
3. Patrick Good-ETSU	So	1	5	7	.714	3. Matt Halvorsen-WCU	So	1	6	6.0
-3. Matt Pegram-WOF	Sr	1	5	7	.714	-3. Jerry Johnson Jr. -UTC	Jr	1	6	6.0
5. Kevin Easley-UTC	Fr	1	10	15	.667	5. Daniel Love-MER	Fr	1	5	5.0
-5. Ruben Guerrero-SAM	Sr	1	6	9	.667	-5. Lew Stallworth-CIT	Sr	1	5	5.0
7. Ross Cummings-MER	So	1	7	11	.636	-5. Jonathan Scott-UTC	Jr	1	5	5.0
8. Kaleb Hunter-UNCG	Fr	1	5	8	.625	-5. David Jean-Baptiste-UTC	So	1	5	5.0
9. Carlos Dotson-WCU	Jr	1	12	20	.600	9. Bubba Parham-VMI	So	1	4	4.0
-9. Matt Rafferty-FUR	Sr	1	9	15	.600	-9. Tray Boyd III-ETSU	Jr	1	4	4.0
-9. Marc Gosselin-WCU	Sr	1	6	10	.600	-9. Isaiah Tisdale-ETSU	Jr	1	4	4.0
-9. Zane Najdawi-CIT	Sr	1	6	10	.600	-9. Garrett Gilkeson-VMI	Jr	1	4	4.0
13. Clay Mounce-FUR	So	1	7	13	.538	13. Ethan Stair-MER	Jr	1	3	3.0
14. Lew Stallworth-CIT	Sr	1	7	14	.500	-13. Marc Gosselin-WCU	Sr	1	3	3.0
-14. David Jean-Baptiste-UTC	So	1	7	14	.500	-13. Cameron Jackson-WOF	Sr	1	3	3.0
-14. Myles Lewis-VMI	So	1	6	12	.500	-13. Kaleb Hunter-UNCG	Fr	1	3	3.0
-14. Bo Hodges-ETSU	So	1	6	12	.500	-13. Kaelon Harris-CIT	Jr	1	3	3.0
-14. Jaylen Stowe-MER	Sr	1	5	10	.500	-13. Isaiah Miller-UNCG	So	1	3	3.0
						-13. Storm Murphy-WOF	So	1	3	3.0
						-13. Keve Aluma-WOF	So	1	3	3.0

2018-19 Southern Conference
INDIVIDUAL BASKETBALL STATISTICS
Through games of Dec 27, 2018 (Conference games only)

FREE THROW PCT					
	Cl	G	FTM	FTA	Pct.
1. Fletcher Magee-WOF	Sr	1	5	5	1.000
-1. Garrett Gilkeson-VMI	Jr	1	5	5	1.000
-1. Jaylen Stowe-MER	Sr	1	5	5	1.000
-1. Tyler Creamer-VMI	Jr	1	4	4	1.000
-1. Kevin Easley-UTC	Fr	1	4	4	1.000
-1. Jerry Johnson Jr.-UTC	Jr	1	3	3	1.000
-1. Patrick Good-ETSU	So	1	3	3	1.000
8. Myron Gordon-SAM	Jr	1	10	11	.909
9. Connor Kern-CIT	Sr	1	5	6	.833
-9. Josh Sharkey-SAM	Jr	1	5	6	.833
11. Francis Alonso-UNCG	Sr	1	17	21	.810
12. Clay Mounce-FUR	So	1	3	4	.750
-12. Kaleb Hunter-UNCG	Fr	1	3	4	.750
-12. Zane Najdawi-CIT	Sr	1	3	4	.750
-12. Jordan Lyons-FUR	Jr	1	3	4	.750
-12. Nathan Hoover-WOF	Jr	1	3	4	.750

STEALS				
	Cl	G	No.	Avg/G
1. Josh Sharkey-SAM	Jr	1	6	6.0
2. Matt Frierson-CIT	Sr	1	4	4.0
-2. Zane Najdawi-CIT	Sr	1	4	4.0
4. Cameron Jackson-WOF	Sr	1	3	3.0
-4. Matt Rafferty-FUR	Sr	1	3	3.0
-4. Kameron Gibson-WCU	Fr	1	3	3.0
-4. Marc Gosselin-WCU	Sr	1	3	3.0
8. Bo Hodges-ETSU	So	1	2	2.0
-8. Kevion Nolan-SAM	So	1	2	2.0
-8. Isaiah Tisdale-ETSU	Jr	1	2	2.0
-8. Cory Kilby-MER	Sr	1	2	2.0
-8. Ethan Stair-MER	Jr	1	2	2.0
-8. Isaiah Miller-UNCG	So	1	2	2.0
-8. Kaleb Hunter-UNCG	Fr	1	2	2.0
-8. Matt Halvorsen-WCU	So	1	2	2.0

3-POINT FG PCT					
	Cl	G	3FG	FGA	Pct.
1. Bo Hodges-ETSU	So	1	2	2	1.000
2. Jonathan Scott-UTC	Jr	1	3	4	.750
-2. Zane Najdawi-CIT	Sr	1	3	4	.750
4. Patrick Good-ETSU	So	1	4	6	.667
-4. Isaiah Tisdale-ETSU	Jr	1	2	3	.667
-4. Kevin Easley-UTC	Fr	1	2	3	.667
-4. Sarju Patel-VMI	So	1	2	3	.667
8. Ross Cummings-MER	So	1	6	10	.600
9. Kevion Nolan-SAM	So	1	2	4	.500
-9. Connor Kern-CIT	Sr	1	2	4	.500
11. Kameron Gibson-WCU	Fr	1	4	9	.444
-11. Matt Frierson-CIT	Sr	1	4	9	.444
13. Onno Steger-WCU	Jr	1	3	7	.429
14. Fletcher Magee-WOF	Sr	1	5	12	.417
15. Jerry Johnson Jr.-UTC	Jr	1	4	10	.400
-15. Nathan Hoover-WOF	Jr	1	2	5	.400
-15. Kyrin Galloway-UNCG	Jr	1	2	5	.400

3-POINT FG MADE				
	Cl	G	3FG	Avg/G
1. Ross Cummings-MER	So	1	6	6.0
-1. Jordan Lyons-FUR	Jr	1	6	6.0
3. Fletcher Magee-WOF	Sr	1	5	5.0
4. Kameron Gibson-WCU	Fr	1	4	4.0
-4. Matt Frierson-CIT	Sr	1	4	4.0
-4. Jerry Johnson Jr.-UTC	Jr	1	4	4.0
-4. Patrick Good-ETSU	So	1	4	4.0
8. David Jean-Baptiste-UTC	So	1	3	3.0
-8. Zane Najdawi-CIT	Sr	1	3	3.0
-8. Brandon Austin-SAM	Jr	1	3	3.0
-8. Onno Steger-WCU	Jr	1	3	3.0
-8. Francis Alonso-UNCG	Sr	1	3	3.0
-8. Jonathan Scott-UTC	Jr	1	3	3.0
14. Connor Kern-CIT	Sr	1	2	2.0
-14. Kevion Nolan-SAM	So	1	2	2.0
-14. Sarju Patel-VMI	So	1	2	2.0
-14. Kevin Easley-UTC	Fr	1	2	2.0
-14. Isaiah Tisdale-ETSU	Jr	1	2	2.0
-14. Kyrin Galloway-UNCG	Jr	1	2	2.0
-14. Nathan Hoover-WOF	Jr	1	2	2.0
-14. Bo Hodges-ETSU	So	1	2	2.0

BLOCKED SHOTS				
	Cl	G	No.	Avg/G
1. Matt Rafferty-FUR	Sr	1	4	4.0
2. Clay Mounce-FUR	So	1	3	3.0
-2. Zane Najdawi-CIT	Sr	1	3	3.0
-2. Ruben Guerrero-SAM	Sr	1	3	3.0
5. Keigan Kerby-UTC	Fr	1	2	2.0
-5. Carlos Dotson-WCU	Jr	1	2	2.0
-5. Keve Aluma-WOF	So	1	2	2.0
-5. Kevin Easley-UTC	Fr	1	2	2.0
9. Ethan Stair-MER	Jr	1	1	1.0
-9. Kevion Nolan-SAM	So	1	1	1.0
-9. Justin Brown-UTC	Fr	1	1	1.0
-9. Mladen Armus-ETSU	So	1	1	1.0
-9. Tre Clark-FUR	So	1	1	1.0
-9. James Harrison-ETSU	Sr	1	1	1.0
-9. Jonathan Scott-UTC	Jr	1	1	1.0
-9. Francis Alonso-UNCG	Sr	1	1	1.0
-9. Kameron Gibson-WCU	Fr	1	1	1.0
-9. Isaiah Tisdale-ETSU	Jr	1	1	1.0
-9. Cameron Jackson-WOF	Sr	1	1	1.0
-9. Brandon Austin-SAM	Jr	1	1	1.0
-9. Matt Pegram-WOF	Sr	1	1	1.0

ASSIST/TURNOVER RATIO					
	Cl	G	Ast.	T/O	Ratio
1. Jerry Johnson Jr.-UTC	Jr	1	6	0	999.0
-1. Matt Halvorsen-WCU	So	1	6	0	999.0
-1. David Jean-Baptiste-UTC	So	1	5	0	999.0
-1. Jonathan Scott-UTC	Jr	1	5	0	999.0
-1. Garrett Gilkeson-VMI	Jr	1	4	0	999.0
-1. Ethan Stair-MER	Jr	1	3	0	999.0
7. Alex Hunter-FUR	So	1	10	2	5.0
-7. Daniel Love-MER	Fr	1	5	1	5.0
9. Isaiah Tisdale-ETSU	Jr	1	4	1	4.0
10. Marc Gosselin-WCU	Sr	1	3	1	3.0
-10. Kaleb Hunter-UNCG	Fr	1	3	1	3.0
-10. Isaiah Miller-UNCG	So	1	3	1	3.0
-10. Storm Murphy-WOF	So	1	3	1	3.0
-10. Keve Aluma-WOF	So	1	3	1	3.0
15. Lew Stallworth-CIT	Sr	1	5	2	2.5

2018-19 Southern Conference
INDIVIDUAL BASKETBALL STATISTICS
Through games of Dec 27, 2018 (Conference games only)

OFFENSIVE REBOUNDS	Cl	G	No.	Avg/G
1. Ethan Stair-MER	Jr	1	6	6.0
-1. Marc Gosselin-WCU	Sr	1	6	6.0
-1. Clay Mounce-FUR	So	1	6	6.0
4. Cameron Jackson-WOF	Sr	1	5	5.0
5. Jeromy Rodriguez-ETSU	Jr	1	4	4.0
-5. Onno Steger-WCU	Jr	1	4	4.0
7. Eric Hamilton-UNCG	Jr	1	3	3.0
-7. Zane Najdawi-CIT	Sr	1	3	3.0
-7. Cory Kilby-MER	Sr	1	3	3.0
-7. Carlos Dotson-WCU	Jr	1	3	3.0
-7. Garrett Gilkeson-VMI	Jr	1	3	3.0
-7. Noah Gurley-FUR	Fr	1	3	3.0
-7. Victor Bafutto-MER	So	1	3	3.0
-7. Myles Lewis-VMI	So	1	3	3.0
15. Keve Aluma-WOF	So	1	2	2.0
-15. Kevion Nolan-SAM	So	1	2	2.0
-15. David Jean-Baptiste-UTC	So	1	2	2.0
-15. Kaleb Hunter-UNCG	Fr	1	2	2.0
-15. Kaelon Harris-CIT	Jr	1	2	2.0
-15. Tray Hollowell-WOF	So	1	2	2.0
-15. Matt Rafferty-FUR	Sr	1	2	2.0
-15. Alex Reed-CIT	So	1	2	2.0
-15. Bo Hodges-ETSU	So	1	2	2.0
-15. Brandon Austin-SAM	Jr	1	2	2.0
-15. Ruben Guerrero-SAM	Sr	1	2	2.0
-15. Fardaws Aimaq-MER	Fr	1	2	2.0

DEFENSIVE REBOUNDS	Cl	G	No.	Avg/G
1. Matt Rafferty-FUR	Sr	1	13	13.0
2. Carlos Dotson-WCU	Jr	1	11	11.0
3. Lew Stallworth-CIT	Sr	1	10	10.0
4. Ethan Stair-MER	Jr	1	8	8.0
-4. Ruben Guerrero-SAM	Sr	1	8	8.0
-4. Keve Aluma-WOF	So	1	8	8.0
7. Marc Gosselin-WCU	Sr	1	7	7.0
-7. Clay Mounce-FUR	So	1	7	7.0
-7. Kevin Easley-UTC	Fr	1	7	7.0
10. Josh Sharkey-SAM	Jr	1	6	6.0
-10. Kaelon Harris-CIT	Jr	1	6	6.0
12. Tre Clark-FUR	So	1	5	5.0
-12. Garrett Gilkeson-VMI	Jr	1	5	5.0
-12. Matt Pegram-WOF	Sr	1	5	5.0
-12. A.J. Caldwell-UTC	So	1	5	5.0
-12. Francis Alonso-UNCG	Sr	1	5	5.0
-12. Sarju Patel-VMI	So	1	5	5.0
-12. Jerry Johnson Jr.-UTC	Jr	1	5	5.0

MINUTES PLAYED	Cl	G	No.	Avg/G
1. Clay Mounce-FUR	So	1	48	48.0
2. Jordan Lyons-FUR	Jr	1	46	46.0
3. Alex Hunter-FUR	So	1	45	45.0
4. Marc Gosselin-WCU	Sr	1	44	44.0
-4. Kameron Gibson-WCU	Fr	1	44	44.0
-4. Matt Rafferty-FUR	Sr	1	44	44.0
7. Matt Halvorsen-WCU	So	1	43	43.0
8. Carlos Dotson-WCU	Jr	1	40	40.0
-8. Onno Steger-WCU	Jr	1	40	40.0
10. Ethan Stair-MER	Jr	1	39	39.0

2018-19 Southern Conference
Conference Team Highs
Through games of Dec 27, 2018 (Conference games only)

TEAM HIGHS (highest totals made by)

Points	90	Furman vs Western Carolina (12/01/18)
	88	Western Carolina at Furman (12/01/18)
	83	Chattanooga vs VMI (12/09/18)
	83	UNC Greensboro at Samford (12/22/18)
	79	The Citadel vs Mercer (12/01/18)
Margin	79	Wofford vs ETSU (12/01/18)
	18 (83-65)	Chattanooga vs VMI (12/09/18)
	17 (79-62)	Wofford vs ETSU (12/01/18)
	10 (79-69)	The Citadel vs Mercer (12/01/18)
	8 (83-75)	UNC Greensboro at Samford (12/22/18)
Field goals made	2 (90-88)	Furman vs Western Carolina (12/01/18)
	34	Furman vs Western Carolina (12/01/18)
	33	Western Carolina at Furman (12/01/18)
	29	Chattanooga vs VMI (12/09/18)
	27	Wofford vs ETSU (12/01/18)
Field goal attempts	26	The Citadel vs Mercer (12/01/18)
	80	Western Carolina at Furman (12/01/18)
	73	Furman vs Western Carolina (12/01/18)
	69	Mercer at The Citadel (12/01/18)
	64	Chattanooga vs VMI (12/09/18)
Field goal percentage	61	The Citadel vs Mercer (12/01/18)
	61	VMI at Chattanooga (12/09/18)
	.509 (27-53)	Wofford vs ETSU (12/01/18)
	.479 (23-48)	Samford vs UNC Greensboro (12/22/18)
	.466 (34-73)	Furman vs Western Carolina (12/01/18)
3-Pt FG made	.463 (25-54)	UNC Greensboro at Samford (12/22/18)
	.453 (29-64)	Chattanooga vs VMI (12/09/18)
	13	Chattanooga vs VMI (12/09/18)
	12	The Citadel vs Mercer (12/01/18)
	10	Western Carolina at Furman (12/01/18)
	9	ETSU at Wofford (12/01/18)
	7	Mercer at The Citadel (12/01/18)
3-Pt FG attempts	7	Furman vs Western Carolina (12/01/18)
	7	Wofford vs ETSU (12/01/18)
	37	Western Carolina at Furman (12/01/18)
	35	Mercer at The Citadel (12/01/18)
	34	Chattanooga vs VMI (12/09/18)
	33	The Citadel vs Mercer (12/01/18)
	28	Furman vs Western Carolina (12/01/18)
3-Pt percentage	.450 (9-20)	ETSU at Wofford (12/01/18)
	.382 (13-34)	Chattanooga vs VMI (12/09/18)
	.364 (12-33)	The Citadel vs Mercer (12/01/18)
	.357 (5-14)	Samford vs UNC Greensboro (12/22/18)
	.333 (6-18)	UNC Greensboro at Samford (12/22/18)
Free throws made	27	UNC Greensboro at Samford (12/22/18)
	24	Samford vs UNC Greensboro (12/22/18)
	18	Wofford vs ETSU (12/01/18)
	15	The Citadel vs Mercer (12/01/18)
	15	Furman vs Western Carolina (12/01/18)
Free throw attempts	36	UNC Greensboro at Samford (12/22/18)
	32	Samford vs UNC Greensboro (12/22/18)
	24	Furman vs Western Carolina (12/01/18)
	23	Western Carolina at Furman (12/01/18)
	23	Wofford vs ETSU (12/01/18)
Free throw percentage	.846 (11-13)	VMI at Chattanooga (12/09/18)

	.800	(12-15)	Chattanooga vs VMI (12/09/18)
	.783	(18-23)	Wofford vs ETSU (12/01/18)
	.750	(27-36)	UNC Greensboro at Samford (12/22/18)
	.750	(24-32)	Samford vs UNC Greensboro (12/22/18)
Rebounds	53		Furman vs Western Carolina (12/01/18)
	45		Western Carolina at Furman (12/01/18)
	42		The Citadel vs Mercer (12/01/18)
	41		Mercer at The Citadel (12/01/18)
	39		VMI at Chattanooga (12/09/18)
Assists	20		Chattanooga vs VMI (12/09/18)
	16		Wofford vs ETSU (12/01/18)
	15		Furman vs Western Carolina (12/01/18)
	14		The Citadel vs Mercer (12/01/18)
	14		Western Carolina at Furman (12/01/18)
	14		Samford vs UNC Greensboro (12/22/18)
Steals	10		The Citadel vs Mercer (12/01/18)
	9		Western Carolina at Furman (12/01/18)
	9		Samford vs UNC Greensboro (12/22/18)
	7		Wofford vs ETSU (12/01/18)
	7		UNC Greensboro at Samford (12/22/18)
Blocked shots	8		Furman vs Western Carolina (12/01/18)
	6		Chattanooga vs VMI (12/09/18)
	5		Samford vs UNC Greensboro (12/22/18)
	4		Wofford vs ETSU (12/01/18)
	3		The Citadel vs Mercer (12/01/18)
	3		Western Carolina at Furman (12/01/18)
	3		ETSU at Wofford (12/01/18)
Turnovers	15		Furman vs Western Carolina (12/01/18)
	15		Wofford vs ETSU (12/01/18)
	13		Samford vs UNC Greensboro (12/22/18)
	12		Mercer at The Citadel (12/01/18)
	12		The Citadel vs Mercer (12/01/18)
	12		VMI at Chattanooga (12/09/18)
	12		UNC Greensboro at Samford (12/22/18)
Fouls	22		Samford vs UNC Greensboro (12/22/18)
	21		Western Carolina at Furman (12/01/18)
	21		UNC Greensboro at Samford (12/22/18)
	19		The Citadel vs Mercer (12/01/18)
	19		Wofford vs ETSU (12/01/18)

2018-19 Southern Conference
Conference Individual Highs
Through games of Dec 27, 2018 (Conference games only)

INDIVIDUAL PLAYER GAME HIGHS

Points	30	Francis Alonso (UNC Greensboro) at Samford (12/22/18)
	29	Jordan Lyons (Furman) vs Western Carolina (12/01/18)
	27	Carlos Dotson (Western Carolina) at Furman (12/01/18)
	26	Kevin Easley (Chattanooga) vs VMI (12/09/18)
	24	Fletcher Magee (Wofford) vs ETSU (12/01/18)
Field goals made	12	Carlos Dotson (Western Carolina) at Furman (12/01/18)
	10	Jordan Lyons (Furman) vs Western Carolina (12/01/18)
	10	Kevin Easley (Chattanooga) vs VMI (12/09/18)
	9	Matt Rafferty (Furman) vs Western Carolina (12/01/18)
	8	Isaiah Miller (UNC Greensboro) at Samford (12/22/18)
Field goal attempts	26	Jordan Lyons (Furman) vs Western Carolina (12/01/18)
	20	Carlos Dotson (Western Carolina) at Furman (12/01/18)
	18	Francis Alonso (UNC Greensboro) at Samford (12/22/18)
	16	Fletcher Magee (Wofford) vs ETSU (12/01/18)
	15	Matt Halvorsen (Western Carolina) at Furman (12/01/18)
	15	Matt Rafferty (Furman) vs Western Carolina (12/01/18)
	15	Bubba Parham (VMI) at Chattanooga (12/09/18)
	15	Kevin Easley (Chattanooga) vs VMI (12/09/18)
Field goal percentage	.800 (8-10)	Isaiah Miller (UNC Greensboro) at Samford (12/22/18)
	.667 (10-15)	Kevin Easley (Chattanooga) vs VMI (12/09/18)
	.600 (12-20)	Carlos Dotson (Western Carolina) at Furman (12/01/18)
	.600 (9-15)	Matt Rafferty (Furman) vs Western Carolina (12/01/18)
	.385 (10-26)	Jordan Lyons (Furman) vs Western Carolina (12/01/18)
3-Pt FG made	6	Ross Cummings (Mercer) at The Citadel (12/01/18)
	6	Jordan Lyons (Furman) vs Western Carolina (12/01/18)
	5	Fletcher Magee (Wofford) vs ETSU (12/01/18)
	4	Matt Frierson (The Citadel) vs Mercer (12/01/18)
	4	Kameron Gibson (Western Carolina) at Furman (12/01/18)
	4	Patrick Good (ETSU) at Wofford (12/01/18)
	4	Jerry Johnson Jr. (Chattanooga) vs VMI (12/09/18)
3-Pt FG attempts	17	Jordan Lyons (Furman) vs Western Carolina (12/01/18)
	13	Matt Halvorsen (Western Carolina) at Furman (12/01/18)
	12	Fletcher Magee (Wofford) vs ETSU (12/01/18)
	11	Francis Alonso (UNC Greensboro) at Samford (12/22/18)
	10	Ross Cummings (Mercer) at The Citadel (12/01/18)
	10	Jerry Johnson Jr. (Chattanooga) vs VMI (12/09/18)
3-Pt percentage	.600 (6-10)	Ross Cummings (Mercer) at The Citadel (12/01/18)
	.417 (5-12)	Fletcher Magee (Wofford) vs ETSU (12/01/18)
	.353 (6-17)	Jordan Lyons (Furman) vs Western Carolina (12/01/18)
Free throws made	17	Francis Alonso (UNC Greensboro) at Samford (12/22/18)
	10	Myron Gordon (Samford) vs UNC Greensboro (12/22/18)
	6	Cameron Jackson (Wofford) vs ETSU (12/01/18)
	5	Connor Kern (The Citadel) vs Mercer (12/01/18)
	5	Jaylen Stowe (Mercer) at The Citadel (12/01/18)
	5	Alex Hunter (Furman) vs Western Carolina (12/01/18)
	5	Fletcher Magee (Wofford) vs ETSU (12/01/18)
	5	Garrett Gilkeson (VMI) at Chattanooga (12/09/18)
	5	Josh Sharkey (Samford) vs UNC Greensboro (12/22/18)
Free throw attempts	21	Francis Alonso (UNC Greensboro) at Samford (12/22/18)
	11	Myron Gordon (Samford) vs UNC Greensboro (12/22/18)
	9	Cameron Jackson (Wofford) vs ETSU (12/01/18)
	7	Matt Rafferty (Furman) vs Western Carolina (12/01/18)
	7	Alex Hunter (Furman) vs Western Carolina (12/01/18)
	7	Isaiah Tisdale (ETSU) at Wofford (12/01/18)
	7	Isaiah Miller (UNC Greensboro) at Samford (12/22/18)

Free throw percentage	.909	(10-11)	Myron Gordon (Samford) vs UNC Greensboro (12/22/18)
	.810	(17-21)	Francis Alonso (UNC Greensboro) at Samford (12/22/18)
Rebounds	15		Matt Rafferty (Furman) vs Western Carolina (12/01/18)
	14		Ethan Stair (Mercer) at The Citadel (12/01/18)
	14		Carlos Dotson (Western Carolina) at Furman (12/01/18)
	13		Clay Mounce (Furman) vs Western Carolina (12/01/18)
	13		Marc Gosselin (Western Carolina) at Furman (12/01/18)
Assists	10		Alex Hunter (Furman) vs Western Carolina (12/01/18)
	9		Josh Sharkey (Samford) vs UNC Greensboro (12/22/18)
	6		Matt Halvorsen (Western Carolina) at Furman (12/01/18)
	6		Jerry Johnson Jr. (Chattanooga) vs VMI (12/09/18)
	5		Daniel Love (Mercer) at The Citadel (12/01/18)
	5		Lew Stallworth (The Citadel) vs Mercer (12/01/18)
	5		Jonathan Scott (Chattanooga) vs VMI (12/09/18)
	5		David Jean-Baptiste (Chattanooga) vs VMI (12/09/18)
Steals	6		Josh Sharkey (Samford) vs UNC Greensboro (12/22/18)
	4		Matt Frierson (The Citadel) vs Mercer (12/01/18)
	4		Zane Najdawi (The Citadel) vs Mercer (12/01/18)
	3		Kameron Gibson (Western Carolina) at Furman (12/01/18)
	3		Matt Rafferty (Furman) vs Western Carolina (12/01/18)
	3		Marc Gosselin (Western Carolina) at Furman (12/01/18)
	3		Cameron Jackson (Wofford) vs ETSU (12/01/18)
Blocked shots	4		Matt Rafferty (Furman) vs Western Carolina (12/01/18)
	3		Zane Najdawi (The Citadel) vs Mercer (12/01/18)
	3		Clay Mounce (Furman) vs Western Carolina (12/01/18)
	3		Ruben Guerrero (Samford) vs UNC Greensboro (12/22/18)
	2		Carlos Dotson (Western Carolina) at Furman (12/01/18)
	2		Keve Aluma (Wofford) vs ETSU (12/01/18)
	2		Kevin Easley (Chattanooga) vs VMI (12/09/18)
Turnovers	2		Keigan Kerby (Chattanooga) vs VMI (12/09/18)
	6		Jordan Lyons (Furman) vs Western Carolina (12/01/18)
	6		Bubba Parham (VMI) at Chattanooga (12/09/18)
	5		Djordje Dimitrijevic (Mercer) at The Citadel (12/01/18)
	5		Josh Sharkey (Samford) vs UNC Greensboro (12/22/18)
	4		Cameron Jackson (Wofford) vs ETSU (12/01/18)
	4		Kevin Easley (Chattanooga) vs VMI (12/09/18)
	4		Demetrius Troy (UNC Greensboro) at Samford (12/22/18)